

ANNUAL FINANCIAL REPORT · FISCAL YEAR 2022

Colquitt County Board of Education Moultrie, Georgia

Including Independent Auditor's Report



Colquitt County Board of Education

Table of Contents


Section I

Financial

Independent Auditor's Report

Exhibits

Ba	sic Financial Statements	
	Government-Wide Financial Statements	
A	Statement of Net Position	1
В	Statement of Activities	2
	Fund Financial Statements	
C	Balance Sheet	
Ъ	Governmental Funds	3
D	Reconciliation of the Governmental Funds Balance Sheet to the Statement of Net Position	4
E	Statement of Revenues, Expenditures and Changes in Fund Balances	4
L	Governmental Funds	5
F	Reconciliation of the Governmental Funds Statement of	0
	Revenues, Expenditures and Changes in Fund Balances	
	to the Statement of Activities	6
G	Statement of Fiduciary Net Position	
Н	Fiduciary Funds Statement of Changes in Fiduciary Net Position	7
11	Fiduciary Funds	8
I	Notes to the Basic Financial Statements	9
Sched	lules	
Requi	red Supplementary Information	
1	Schedule of Proportionate Share of the Net Pension Liability	
	Teachers Retirement System of Georgia	41
2	Schedule of Contributions – Teachers Retirement System of Georgia	42
3	Schedule of Proportionate Share of the Net Pension Liability	40
4	Employees' Retirement System of Georgia Schedule of Contributions – Employees' Retirement System of Georgia	43
4 5	Schedule of Proportionate Share of the Net Pension Liability Public	44
3	School Employees Retirement System of Georgia	45
	r - J	10



Required Supplementary Information (Continued)

6	Schedule of Proportionate Share of the Net OPEB Liability	
	School OPEB Fund	46
7	Schedule of Contributions – School OPEB Fund	47
8	Notes to the Required Supplementary Information	48
9	Schedule of Revenues, Expenditures and Changes in Fund	
	Balances - Budget and Actual General Fund	49
Supp	lementary Information	
10	Schedule of Expenditures of Federal Awards	50
11	Schedule of State Revenue	52
12	Schedule of Approved Local Option Sales Tax Projects	54

Section II

Compliance and Internal Control Reports

Independent Auditor's Report on Internal Control Over Financial Reporting and on Compliance and Other Matters Based on an Audit of Financial Statements Performed in Accordance with *Government Auditing Standards*

Independent Auditor's Report on Compliance for Each Major Federal Program and on Internal Control Over Compliance Required by the Uniform Guidance

Section III

Auditee's Response to Prior Year Findings and Questioned Costs

Summary Schedule of Prior Audit Findings

Section IV


Findings and Questioned Costs

Schedule of Findings and Questioned Costs

Section V


Management's Corrective Action for Current Year Findings

Schedule of Management's Corrective Action



Section I

Financial





INDEPENDENT AUDITOR'S REPORT

The Honorable Brian P. Kemp, Governor of Georgia
Members of the General Assembly of the State of Georgia
Members of the State Board of Education
and
Mr. Benjamin Wiggins, Superintendent and Members of the
Colquitt County Board of Education

Report on the Audit of the Financial Statements

Opinions

We have audited the accompanying financial statements of the governmental activities, each major fund, and fiduciary activities of the Colquitt County Board of Education (School District) as of and for the year ended June 30, 2022, and the related notes to the financial statements, which collectively comprise the School District's basic financial statements as listed in the table of contents.

In our opinion, the financial statements referred to above present fairly, in all material respects, the respective financial position of the governmental activities, each major fund, and fiduciary activities of the School District as of June 30, 2022, and the respective changes in financial position for the year then ended in accordance with accounting principles generally accepted in the United States of America.


Basis for Opinions

We conducted our audit in accordance with auditing standards generally accepted in the United States of America (GAAS) and the standards applicable to financial audits contained in *Government Auditing Standards* issued by the Comptroller General of the United States. Our responsibilities under those standards are further described in the Auditor's Responsibilities for the Audit of the Financial Statements section of our report.

We are required to be independent of the School District and to meet our other ethical responsibilities, in accordance with the relevant ethical requirements relating to our audit. We believe that the audit evidence we have obtained is sufficient and appropriate to provide a basis for our audit opinions.

Responsibilities of Management for the Financial Statements

Management is responsible for the preparation and fair presentation of the financial statements in accordance with accounting principles generally accepted in the United States of America, and for the design, implementation, and maintenance of internal control relevant to the preparation and fair presentation of financial statements that are free from material misstatement, whether due to fraud or error.



In preparing the financial statements, management is required to evaluate whether there are conditions or events, considered in the aggregate, that raise substantial doubt about the School District's ability to continue as a going concern for twelve months beyond the financial statement date, including any currently known information that may raise substantial doubt shortly thereafter.

Auditor's Responsibilities for the Audit of the Financial Statements

Our objectives are to obtain reasonable assurance about whether the financial statements as a whole are free from material misstatement, whether due to fraud or error, and to issue an auditor's report that includes our opinions. Reasonable assurance is a high level of assurance but is not absolute assurance and therefore is not a guarantee that an audit conducted in accordance with GAAS and *Government Auditing Standards* will always detect a material misstatement when it exists. The risk of not detecting a material misstatement resulting from fraud is higher than for one resulting from error, as fraud may involve collusion, forgery, intentional omissions, misrepresentations, or the override of internal control. Misstatements are considered material if there is a substantial likelihood that, individually or in the aggregate, they would influence the judgment made by a reasonable user based on the financial statements.


In performing an audit in accordance with GAAS and Government Auditing Standards, we:

- Exercise professional judgment and maintain professional skepticism throughout the audit.
- Identify and assess the risks of material misstatement of the financial statements, whether due to fraud or error, and design and perform audit procedures responsive to those risks. Such procedures include examining, on a test basis, evidence regarding the amounts and disclosures in the financial statements.
- Obtain an understanding of internal control relevant to the audit in order to design audit
 procedures that are appropriate in the circumstances, but not for the purpose of expressing an
 opinion on the effectiveness of the School District's internal control. Accordingly, no such
 opinion is expressed.
- Evaluate the appropriateness of accounting policies used and the reasonableness of significant
 accounting estimates made by management, as well as evaluate the overall presentation of the
 financial statements.
- Conclude whether, in our judgment, there are conditions or events, considered in the aggregate, that raise substantial doubt about the School District's ability to continue as a going concern for a reasonable period of time.

We are required to communicate with those charged with governance regarding, among other matters, the planned scope and timing of the audit, significant audit findings, and certain internal control related matters that we identified during the audit.

Required Supplementary Information

Management has omitted the Management's Discussion and Analysis that accounting principles generally accepted in the United States of America require to be presented to supplement the basic financial statements. Such missing information, although not a part of the basic financial statements, is required by the Governmental Accounting Standards Board who considers it to be an essential part of



financial reporting for placing the basic financial statements in an appropriate operational, economic, or historical context. Our opinions on the basic financial statements are not affected by this missing information.

Accounting principles generally accepted in the United States of America require that the required supplementary information listed in the table of contents be presented to supplement the basic financial statements. Such information is the responsibility of management and, although not a part of the basic financial statements, is required by the Governmental Accounting Standards Board who considers it to be an essential part of financial reporting for placing the basic financial statements in an appropriate operational, economic, or historical context. We have applied certain limited procedures to the required supplementary information in accordance with GAAS, which consisted of inquiries of management about the methods of preparing the information and comparing the information for consistency with management's responses to our inquiries, the basic financial statements, and other knowledge we obtained during our audit of the basic financial statements. We do not express an opinion or provide any assurance on the information because the limited procedures do not provide us with sufficient appropriate evidence to express an opinion or provide any assurance.


Supplementary Information

Our audit was conducted for the purpose of forming opinions on the financial statements that collectively comprise the School District's basic financial statements. The accompanying supplementary information, as listed in the table of contents, is presented for the purposes of additional analysis and is not a required part of the basic financial statements. The *Schedule of Expenditures of Federal Awards* is presented for purposes of additional analysis as required by Title 2 U.S. *Code of Federal Regulations* (CFR) Part 200, *Uniform Administrative Requirements, Cost Principles, and Audit Requirements for Federal Awards*, and is also not a required part of the basic financial statements.

The supplementary information is the responsibility of management and was derived from and relates directly to the underlying accounting and other records used to prepare the basic financial statements. Such information has been subjected to the auditing procedures applied in the audit of the basic financial statements and certain additional procedures, including comparing and reconciling such information directly to the underlying accounting and other records used to prepare the basic financial statements or to the basic financial statements themselves, and other additional procedures in accordance with GAAS. In our opinion, the information is fairly stated, in all material respects, in relation to the basic financial statements as a whole.

Other Reporting Required by Government Auditing Standards

In accordance with *Government Auditing Standards*, we have also issued our report dated July 27, 2023 on our consideration of the School District's internal control over financial reporting and on our tests of its compliance with certain provisions of laws, regulations, contracts, and grant agreements and other matters. The purpose of that report is solely to describe the scope of our testing of internal control over financial reporting and compliance and the results of that testing, and not to provide an opinion on the effectiveness of the School District's internal control over financial reporting or on compliance. That report is an integral part of an audit performed in accordance with *Government Auditing Standards* in considering the School District's internal control over financial reporting and compliance.




A copy of this report has been filed as a permanent record and made available to the press of the State, as provided for by Official Code of Georgia Annotated section 50-6-24.

Respectfully submitted,


Gregos Duff

Greg S. Griffin State Auditor

July 27, 2023







COLQUITT COUNTY BOARD OF EDUCATION STATEMENT OF NET POSITION JUNE 30, 2022

		GOVERNMENTAL ACTIVITIES
ASSETS .	_	7.01111120
Cash and Cash Equivalents	\$	33,299,156.54
Investments	·	672,943.88
Accounts Receivable, Net		, ,
Interest		2.31
Taxes		1,708,969.61
State Government		8,911,879.43
Federal Government		4,951,154.22
Other		101,257.64
Inventories		419,164.16
Restricted Assets		
Cash Fiscal Agent or Trustee		6,739.04
Capital Assets, Non-Depreciable		1,716,501.77
Capital Assets, Depreciable (Net of Accumulated Depreciation)		158,555,801.78
Total Assets	_	210,343,570.38
	_	
DEFERRED OUTFLOWS OF RESOURCES		
Related to Defined Benefit Pension Plans		28,576,468.95
Related to OPEB Plan	_	14,701,325.00
Total Deferred Outflows of Resources		43,277,793.95
<u>LIABILITIES</u>		
Accounts Payable		83,394.63
Salaries and Benefits Payable		11,796,863.90
Interest Payable		44,087.87
Net Pension Liability		37,780,808.00
Net OPEB Liability		65,202,447.00
Long-Term Liabilities		
Due Within One Year		5,452,143.17
Due in More Than One Year	_	12,697,806.33
Total Liabilities	_	133,057,550.90
DEFERRED INFLOWS OF RESOURCES		
Related to Defined Benefit Pension Plans		56,269,357.00
Related to OPEB Plan	_	38,711,629.00
Total Deferred Inflows of Resources	_	94,980,986.00
NET POSITION		
Net Investment in Capital Assets		153,289,265.03
Restricted for		133,263,203.03
Bus Replacement		19,882.20
Continuation of Federal Programs		2,663,920.63
Debt Service		7,184,850.13
Capital Projects		1,208.18
Unrestricted (Deficit)		(137,576,298.74)
	_	(137,370,230.74)
Total Net Position	\$	25,582,827.43
	Ť =	25,552,527.45

COLQUITT COUNTY BOARD OF EDUCATION STATEMENT OF ACTIVITIES FOR THE YEAR ENDED JUNE 30, 2022

			PROGRAM REVENUES				NET (EXPENSES)	
	_	EXPENSES	_	CHARGES FOR SERVICES	_	OPERATING GRANTS AND CONTRIBUTIONS	 CAPITAL GRANTS AND CONTRIBUTIONS	REVENUES AND CHANGES IN NET POSITION
GOVERNMENTAL ACTIVITIES								
Instruction	\$	71,820,260.37	\$	433,066.83	\$	74,096,805.61	\$ - \$	2,709,612.07
Support Services								
Pupil Services		6,104,560.22		-		1,508,441.56	-	(4,596,118.66)
Improvement of Instructional Services		4,804,999.97		-		2,777,300.61	-	(2,027,699.36)
Educational Media Services		1,643,515.90		-		1,352,941.77	-	(290,574.13)
General Administration		952,358.06		-		1,722,171.90	-	769,813.84
School Administration		5,500,360.55		-		2,808,714.54	-	(2,691,646.01)
Business Administration		3,261,869.73		-		752,381.70	-	(2,509,488.03)
Maintenance and Operation of Plant		10,319,900.36		7,375.00		6,832,042.62	-	(3,480,482.74)
Student Transportation Services		4,080,466.85		-		2,518,118.74	19,882.20	(1,542,465.91)
Central Support Services		514,464.52		-		12,385.05	-	(502,079.47)
Other Support Services		111,232.71		-		30,283.83	-	(80,948.88)
Operations of Non-Instructional Services								
Enterprise Operations		520,562.07		69,764.03		-	-	(450,798.04)
Food Services		7,007,090.62		89,709.28		8,514,728.66	-	1,597,347.32
Interest on Long-Term Debt	_	434,012.07	_	-	-	-	 -	(434,012.07)
Total Governmental Activities	\$ _	117,075,654.00	\$	599,915.14	\$	102,926,316.59	\$ 19,882.20	(13,529,540.07)
	G	eneral Revenues						
		Taxes						
		Property Tax	es					
		For	Mair	ntenance and Operat	ion	S		12,310,999.83
		Rail	road	Cars				24,804.62
		Sales Taxes						
		Special Pu	rpos	e Local Option Sales	Tax	<		
		For	Debt	Services				7,422,446.82
		For	Capi	tal Projects				15,990.00
		Local Opti	on S	ales Tax				7,445,525.93
		Other Sale	es Ta	x				293,601.22
		Grants and Con	tribu	tions not Restricted	to S	Specific Programs		15,635,072.00
		Investment Earr	nings	;				63,847.04
		Miscellaneous						3,517,976.29
		Total G	iene	ral Revenues				46,730,263.75
		Change	e in N	let Position				33,200,723.68
		Net Position - B	eginı	ning of Year				(7,617,896.25)
		Net Position - E	nd of	f Year			\$	25,582,827.43

COLQUITT COUNTY BOARD OF EDUCATION BALANCE SHEET GOVERNMENTAL FUNDS JUNE 30, 2022

	_	GENERAL FUND	_	CAPITAL PROJECTS FUND	_	DEBT SERVICE FUND		TOTAL
ASSETS								
Cash and Cash Equivalents	\$	26,756,572.47	\$	17,198.18	\$	6,525,385.89	\$	33,299,156.54
Investments		672,943.88		-		-		672,943.88
Accounts Receivable, Net								
Interest		2.31		-		-		2.31
Taxes		1,027,465.96		-		681,503.65		1,708,969.61
State Government		8,911,879.43		-		-		8,911,879.43
Federal Government		4,951,154.22		-		-		4,951,154.22
Other		101,257.64		-		-		101,257.64
Inventories		419,164.16		-		-		419,164.16
Restricted								
Cash with a Fiscal Agent or Trustee			_	-	_	6,739.04	_	6,739.04
Total Assets	\$ =	42,840,440.07	\$	17,198.18	\$	7,213,628.58	\$	50,071,266.83
<u>LIABILITIES</u>								
Accounts Payable	\$	67,404.63	\$	15,990.00	\$	-	\$	83,394.63
Salaries and Benefits Payable		11,796,863.90		-		-		11,796,863.90
Deposits and Unearned Revenues		465,746.70		-		-		465,746.70
Total Liabilities	_	12,330,015.23		15,990.00		-	_	12,346,005.23
FUND BALANCES								
Nonspendable		419,164.16		-		-		419,164.16
Restricted		2,463,086.43		1,208.18		7,213,628.58		9,677,923.19
Assigned		1,124,473.86		-		-		1,124,473.86
Unassigned		26,503,700.39		-		-		26,503,700.39
Total Fund Balances		30,510,424.84		1,208.18		7,213,628.58	_	37,725,261.60
Total Liabilities and Fund Balances	\$	42,840,440.07	\$	17,198.18	\$	7,213,628.58	\$	50,071,266.83

COLQUITT COUNTY BOARD OF EDUCATION RECONCILIATION OF THE GOVERNMENTAL FUNDS BALANCE SHEET TO THE STATEMENT OF NET POSITION JUNE 30, 2022

Total fund balances - governmental funds (Exhibit "C")		\$ 37,725,261.60
Amounts reported for governmental activities in the Statement of Net Position are		
different because:		
Capital assets used in governmental activities are not financial resources		
and therefore are not reported in the funds.		
Land	\$ 1,716,501.77	
Buildings and improvements	199,106,772.23	
Equipment	15,202,071.76	
Land improvements	6,930,372.65	
Accumulated depreciation	 (62,683,414.86)	160,272,303.55
Some liabilities are not due and payable in the current period and,		
therefore, are not reported in the funds.		
Net pension liability	\$ (37,780,808.00)	
Net OPEB liability	 (65,202,447.00)	(102,983,255.00)
Deferred outflows and inflows of resources related to pensions/OPEB are		
applicable to future periods and, therefore, are not reported in the funds.		
Related to pensions	\$ (27,692,888.05)	
Related to OPEB	 (24,010,304.00)	(51,703,192.05)
Revenues that are not available to pay for current period expenditures are		
deferred in the funds.		465,746.70
Long-term liabilities, and related accrued interest, are not due and payable		
in the current period and therefore are not reported in the funds.		
Bonds payable	\$ (8,125,000.00)	
Intergovernmental Agreement payable	(8,450,000.00)	
Accrued interest payable	(44,087.87)	
Compensated absences payable	(324,232.57)	
Unamortized bond premiums	 (1,250,716.93)	 (18,194,037.37)
Net position of governmental activities (Exhibit "A")		\$ 25,582,827.43

COLQUITT COUNTY BOARD OF EDUCATION STATEMENT OF REVENUES, EXPENDITURES AND CHANGES IN FUND BALANCES GOVERNMENTAL FUNDS YEAR ENDED JUNE 30, 2022

	_	GENERAL FUND	CAPITAL PROJECTS FUND	DEBT SERVICE FUND	TOTAL
REVENUES					
Property Taxes	\$	12,335,804.45 \$	- \$	- \$	12,335,804.45
Sales Taxes		7,739,127.15	15,990.00	7,422,446.82	15,177,563.97
State Funds		82,165,176.93	-	-	82,165,176.93
Federal Funds		36,232,480.56	-	-	36,232,480.56
Charges for Services		599,915.14	-	-	599,915.14
Investment Earnings		48,642.85	5.58	15,198.61	63,847.04
Miscellaneous		3,517,976.29	-	-	3,517,976.29
Total Revenues		142,639,123.37	15,995.58	7,437,645.43	150,092,764.38
EXPENDITURES					
Current					
Instruction		80,441,083.43	-	-	80,441,083.43
Support Services					
Pupil Services		6,805,683.58	-	-	6,805,683.58
Improvement of Instructional Services		5,838,032.73	-	-	5,838,032.73
Educational Media Services		1,776,324.93	-	-	1,776,324.93
General Administration		1,092,923.10	-	-	1,092,923.10
School Administration		6,177,383.71	-	-	6,177,383.71
Business Administration		1,665,758.45	-	-	1,665,758.45
Maintenance and Operation of Plant		10,235,076.47	-	-	10,235,076.47
Student Transportation Services		5,624,412.16	-	-	5,624,412.16
Central Support Services		540,069.89	-	-	540,069.89
Other Support Services		115,849.49	-	-	115,849.49
Enterprise Operations		520,562.07	-	-	520,562.07
Food Services Operation		6,950,518.19	-	-	6,950,518.19
Capital Outlay		-	15,990.00	-	15,990.00
Debt Services					
Principal		220,349.28	973,161.00	4,510,000.00	5,703,510.28
Bond Issuance Costs		-	228,037.73	-	228,037.73
Interest	_	8,064.77	257,459.34	232,417.26	497,941.37
Total Expenditures		128,012,092.25	1,474,648.07	4,742,417.26	134,229,157.58
Revenues over (under) Expenditures	_	14,627,031.12	(1,458,652.49)	2,695,228.17	15,863,606.80
OTHER FINANCING SOURCES (USES)					
Proceeds of Revenue Bonds		-	8,630,000.00	-	8,630,000.00
Premiums on Bonds Sold		-	1,397,860.10	-	1,397,860.10
Payment for Energy Efficiency Lease Payoff		-	(9,793,083.33)	-	(9,793,083.33)
Transfers In		-	1,230,756.06	6,739.04	1,237,495.10
Transfers Out	_	(1,230,756.06)	(6,739.04)	-	(1,237,495.10)
Total Other Financing Sources (Uses)	_	(1,230,756.06)	1,458,793.79	6,739.04	234,776.77
Net Change in Fund Balances		13,396,275.06	141.30	2,701,967.21	16,098,383.57
Fund Balances - Beginning	_	17,114,149.78	1,066.88	4,511,661.37	21,626,878.03
Fund Balances - Ending	\$ _	30,510,424.84 \$	1,208.18 \$	7,213,628.58 \$	37,725,261.60

COLQUITT COUNTY BOARD OF EDUCATION RECONCILIATION OF THE GOVERNMENTAL FUNDS STATEMENT OF REVENUES, EXPENDITURES AND CHANGES IN FUND BALANCES TO THE STATEMENT OF ACTIVITIES

JUNE 30, 2022

Net change in fund balances total governmental funds (Exhibit "E")			\$ 16,098,383.57
Amounts reported for governmental activities in the Statement of Activities are different because:			
Governmental funds report capital outlays as expenditures. However,			
in the Statement of Activities, the cost of capital assets is allocated over			
their estimated useful lives as depreciation expense.			
Capital outlay	\$	2,032,916.10	
Depreciation expense	_	(4,423,468.34)	(2,390,552.24)
The net effect of various miscellaneous transactions involving capital assets			
(i.e., sales, trade-ins, donations, and disposals) is to decrease net position.			(2,606.50)
Revenues reported in the Statement of Activities that do not provide current			
financial resources are not reported as revenues in the funds.			465,746.70
The issuance of long-term debt provides current financial resources to			
governmental funds, while the repayment of the principal of long-term debt			
consumes the current financial resources of governmental funds. Neither			
transaction, however, has any effect on net position. Also, governmental funds			
report the effect of premiums, discounts and the difference between the			
carrying value of refunded debt and the acquisition cost of refunded debt when			
debt is first issued. These amounts are deferred and amortized in the Statement			
of Activities.			
Revenue bonds issued, including a premium of \$1,397,860.10	\$	(10,027,860.10)	
Financed purchase arrangement payments		10,330,525.00	
Bond principal retirements		4,510,000.00	
Lease liability payments		220,349.28	
Intergovernmental Agreement payments		180,000.00	
Amortization of bond premium	_	147,143.17	5,360,157.35
District pension/OPEB contributions are reported as expenditures in the			
governmental funds when made. However, they are reported as deferred			
outflows of resources in the Statement of Net Position because the reported			
net pension/OPEB liability is measured a year before the District's report date.			
Pension/OPEB expense, which is the change in the net pension/OPEB liability			
adjusted for changes in deferred outflows and inflows of resources related			
to pensions/OPEB, is reported in the Statement of Activities.			
Pension expense	\$	10,302,989.69	
OPEB expense	_	3,202,090.00	13,505,079.69
Some items reported in the Statement of Activities do not require the use of			
current financial resources and therefore are not reported as expenditures in			
governmental funds.			
Net decrease in accrued interest	\$	172,505.46	
Compensated Absences	_	(7,990.35)	 164,515.11
Change in net position of governmental activities (Exhibit "B")			\$ 33,200,723.68

	 PRIVATE PURPOSE TRUSTS
<u>ASSETS</u>	
Cash and Cash Equivalents	\$ 34,243.74
Investments	228,953.33
Receivables, Net	
Interest	 4.59
Total Assets	263,201.66
Total Assets	 203,201.00
<u>NET POSITION</u>	
Restricted	
Held in Trust for Private Purposes	\$ 263,201.66

COLQUITT COUNTY BOARD OF EDUCATION STATEMENT OF CHANGES IN FIDUCIARY NET POSITION FIDUCIARY FUNDS YEAR ENDED JUNE 30, 2022

	 PRIVATE PURPOSE TRUSTS
<u>ADDITIONS</u>	
Contributions	
Donors	\$ 12,300.00
Investment Earnings	
Net Decrease in Fair Value of Investments	(11,341.40)
Interest	482.34
Total law about Fouriers	 (40.850.00)
Total Investment Earnings	 (10,859.06)
Total Additions	 1,440.94
<u>DEDUCTIONS</u>	
Other Deductions	 14,679.17
Change in Net Position	(13,238.23)
Net Position - Beginning	 276,439.89
Net Position - Ending	\$ 263,201.66

NOTE 1: DESCRIPTION OF SCHOOL DISTRICT AND REPORTING ENTITY

Reporting Entity

The Colquitt County Board of Education (School District) was established under the laws of the State of Georgia and operates under the guidance of a board elected by the voters and a Superintendent appointed by the Board. The School District is organized as a separate legal entity and has the power to levy taxes and issue bonds. Its budget is not subject to approval by any other entity. Accordingly, the School District is a primary government and consists of all the organizations that compose its legal entity.

NOTE 2: SUMMARY OF SIGNIFICANT ACCOUNTING POLICIES

The accompanying financial statements of the School District have been prepared in conformity with generally accepted accounting principles (GAAP) as prescribed by the Governmental Accounting Standards Board (GASB). GASB is the accepted standard-setting body for governmental accounting and financial reporting principles. The most significant of the School District's accounting policies are described below.

Basis of Presentation

The School District's basic financial statements are collectively comprised of the government-wide financial statements, fund financial statements and notes to the basic financial statements. The government-wide statements focus on the School District as a whole, while the fund financial statements focus on major funds. Each presentation provides valuable information that can be analyzed and compared between years and between governments to enhance the information's usefulness.

Government-Wide Statements:

The Statement of Net Position and the Statement of Activities display information about the financial activities of the overall School District, except for fiduciary activities. Eliminations have been made to minimize the double counting of internal activities. Governmental activities generally are financed through taxes, intergovernmental revenues, and other nonexchange transactions.

The Statement of Net Position presents the School District's non-fiduciary assets, deferred outflows of resources, deferred inflows of resources and liabilities, with the difference reported as net position. Net position is reported in three categories as follows:

- 1. **Net investment in capital assets** consists of the School District's total investment in capital assets, net of accumulated depreciation, and reduced by outstanding debt obligations related to those capital assets. To the extent debt has been incurred but not yet expended for capital assets, such amounts are not included as a component of net investment in capital assets.
- 2. **Restricted net position** consists of resources for which the School District is legally or contractually obligated to spend in accordance with restrictions imposed by external third parties or imposed by law through constitutional provisions or enabling legislation.
- Unrestricted net position consists of resources not meeting the definition of the two
 preceding categories. Unrestricted net position often has constraints on resources imposed by
 management which can be removed or modified.

The Statement of Activities presents a comparison between direct expenses and program revenues for each function of the School District's governmental activities.

Direct expenses are those that are specifically associated with a program or function and, therefore, are clearly identifiable to a particular function. Indirect expenses (expenses of the School District related to the administration and support of the School District's programs, such as office and maintenance personnel and accounting) are not allocated to programs.

Program revenues include (a) charges paid by the recipients of goods or services offered by the programs and (b) grants and contributions that are restricted to meeting the operational or capital requirements of a particular program. Revenues that are not classified as program revenues, including all taxes, are presented as general revenues.

Fund Financial Statements

The fund financial statements provide information about the School District's funds, including fiduciary funds. Eliminations have been made to minimize the double counting of internal activities. Separate financial statements are presented for governmental and fiduciary funds. The emphasis of fund financial statements is on major governmental funds, each displayed in a separate column.

The School District reports the following major governmental funds:

- The general fund is the School District's primary operating fund. It accounts for and reports all financial resources not accounted for and reported in another fund.
- The capital projects fund accounts for and reports financial resources including Education Special Purpose Local Option Sales Tax (ESPLOST) that are restricted, committed or assigned for capital outlay expenditures, including the acquisition or construction of capital facilities and other capital assets.
- The debt service fund accounts for and reports financial resources that are restricted, committed, or assigned including taxes (sales) legally restricted for the payment of general longterm principal and interest.

The School District reports the following fiduciary fund type:

Private purpose trust funds are used to report all trust arrangements, other than those properly
reported elsewhere, in which principal and income benefit individuals, private organizations or
other governments.

Basis of Accounting

The basis of accounting determines when transactions are reported on the financial statements. The government-wide and fiduciary fund financial statements are reported using the economic resources measurement focus and the accrual basis of accounting. Revenues are recorded when earned and expenses are recorded at the time liabilities are incurred, regardless of when the related cash flows take place. Nonexchange transactions, in which the School District gives (or receives) value without directly receiving (or giving) equal value in exchange, include property taxes, sales taxes, grants and donations. On an accrual basis, revenue from property taxes is recognized in the fiscal year for which the taxes are levied. Revenue from sales taxes is recognized in the fiscal year in which the underlying transaction (sale) takes place. Revenue from grants and donations is recognized in the fiscal year in which all eligibility requirements have been satisfied.

The School District uses funds to report on its financial position and the results of its operations. Fund accounting is designed to demonstrate legal compliance and to aid financial management by segregating transactions related to certain governmental functions or activities. A fund is a separate accounting entity with a self-balancing set of accounts.

Governmental funds are reported using the current financial resources measurement focus and the modified accrual basis of accounting. Under this method, revenues are recognized when measurable and available. The School District considers certain revenues reported in the governmental funds to be available if they are collected within 60 days after year-end. The School District considers all intergovernmental revenues to be available if they are collected within 120 days after year-end. Property taxes, sales taxes and interest are considered to be susceptible to accrual. Expenditures are recorded when the related fund liability is incurred, except for principal and interest on general long-term debt, claims and judgments, and compensated absences, which are recognized as expenditures to the extent they have matured. Capital asset acquisitions are reported as expenditures in governmental funds. Proceeds of general long-term liabilities and acquisitions under leases are reported as other financing sources.

The School District funds certain programs by a combination of specific cost-reimbursement grants, categorical grants, and general revenues. Thus, when program costs are incurred, there are both restricted and unrestricted resources available to finance the program. It is the School District's policy to first apply grant resources to such programs, followed by cost-reimbursement grants, then general revenues.

New Accounting Pronouncements

In fiscal year 2022, the School District adopted Governmental Accounting Standards Board (GASB) Statement No. 87, *Leases*. The primary objective of this statement is to better meet the information needs of financial statement users by improving accounting and financial reporting for leases by governments. This statement increases the usefulness of government's financial statements by requiring recognition of certain lease assets and liabilities for leases that previously were classified as operating leases and recognized as inflows of resources or outflows of resources based on the payment provisions of the contract. It establishes a single model for lease accounting based on the foundational principle that leases are financings of the right to use an underlying asset. The adoption of this statement did not have an impact on the School District's financial statements.

Cash and Cash Equivalents

Cash and cash equivalents consist of cash on hand, demand deposits, investments in the State of Georgia local government investment pool (Georgia Fund 1) and short-term investments with original maturities of three months or less from the date of acquisition in authorized financial institutions. Official Code of Georgia Annotated (O.C.G.A.) §45-8-14 authorizes the School District to deposit its funds in one or more solvent banks, insured Federal savings and loan associations or insured chartered building and loan associations.

Investments

The School District can invest its funds as permitted by O.C.G.A. §36-83-4. In selecting among options for investment or among institutional bids for deposits, the highest rate of return shall be the objective, given equivalent conditions of safety and liquidity.

Investments made by the School District in nonparticipating interest-earning contracts (such as certificates of deposit) and repurchase agreements are reported at cost. Participating interest-earning contracts and money market investments with a maturity at purchase of one year or less are reported at amortized cost. All other investments are reported at fair value.

For accounting purposes, certificates of deposit are classified as investments if they have an original maturity greater than three months when acquired.

Receivables

Receivables consist of amounts due from property and sales taxes, grant reimbursements due on Federal, State or other grants for expenditures made but not reimbursed and other receivables disclosed from information available. Receivables are recorded when either the asset or revenue recognition criteria has been met. Receivables recorded on the basic financial statements do not include any amounts which would necessitate the need for an allowance for uncollectible receivables.

Inventories

Food Inventories

On the basic financial statements, inventories of donated food commodities used in the preparation of meals are reported at their Federally assigned value and purchased foods inventories are reported at cost (calculated on the first-in, first-out basis). The School District uses the consumption method to account for inventories whereby donated food commodities are recorded as an asset and as revenue when received, and expenses/expenditures are recorded as the inventory items are used. Purchased foods are recorded as an asset when purchased and expenses/expenditures are recorded as the inventory items are used.

Restricted Assets

Certain recourse set aside for the repayment of debt are classified as restricted assets on the Statement of Net Position because their use is limited by applicable debt statutes, e.g. Qualified Zone Academy Bond sinking funds.

Capital Assets

On the government-wide financial statements, capital assets are recorded at cost where historical records are available and at estimated historical cost based on appraisals or deflated current replacement cost where no historical records exist. Donated capital assets are recorded at the acquisition value on the date donated. The cost of normal maintenance and repairs that do not add to the value of assets or materially extend the useful lives of the assets is not capitalized. The School District does not capitalize book collections or works of art.

Capital acquisition and construction are recorded as expenditures in the governmental fund financial statements at the time of purchase (including ancillary charges), and the related assets are reported as capital assets in the governmental activities column in the government-wide financial statements.

Depreciation is computed using the straight-line for all assets, except land, and is used to allocate the actual or estimated historical cost of capital assets over estimated useful lives.

Capitalization thresholds and estimated useful lives of capital assets reported in the government-wide statements are as follows:

	Capitalization	Estimated
	Policy	Useful Life
	_	
Land	ALL	N/A
Land Improvements	\$ 100,000.00	20 to 60 years
Buildings and Improvements	\$ 50,000.00	25 to 60 years
Equipment	\$ 25,000.00	5 to 25 years
Intangible Assets	\$ 100,000.00	10 to 20 years

During the fiscal year, management increased the capital asset threshold to \$100,000.00 for land improvements, \$50,000.00 for buildings and improvements and increased the threshold for equipment to \$25,000.00. The changes in threshold and estimated useful lives do not have a material or significant impact on the financial statements.

Deferred Outflows/Inflows of Resources

In addition to assets, the statement of financial position will report a separate section for deferred outflows of resources. This separate financial statement element represents a consumption of resources that applies to a future period(s) and therefore will not be recognized as an outflow of resources (expense/expenditure) until then.

In addition to liabilities, the statement of financial position will report a separate section for deferred inflows of resources. This separate financial statement element represents an acquisition of resources that applies to a future period(s) and therefore will not be recognized as an inflow of resources (revenue) until that time.

Compensated Absences

Compensated absences payable consists of vacation leave employees earned based on services already rendered.

Vacation leave of 10 days and 5 days is awarded on a fiscal year basis to all full-time personnel employed on a twelve-month basis and eleven-month basis, respectively. No other employees are eligible to earn vacation leave. Vacation leave not utilized during the fiscal year may be carried over to the next fiscal year, providing such vacation leave does not exceed 20 days for a twelve month basis employee and 10 days for an eleven month basis employee. Upon terminating employment, the School District pays all unused and unforfeited vacation benefits to employees. Accordingly, vacation benefits are accrued as a liability in the government-wide financial statements. A liability for these amounts is reported in the governmental fund financial statements only if they have matured, for example, as a result of employee resignations and retirements by fiscal-year end.

Members of the Teachers Retirement System of Georgia (TRS) may apply unused sick leave toward early retirement. The liability for early retirement will be borne by TRS rather than by the individual School Districts. Otherwise, sick leave does not vest with the employee, and no liability is reported in the School District's financial statements.

Long-Term Liabilities and Bond Discounts/Premiums

In the School District's government-wide financial statements, outstanding debt is reported as liabilities. Bond premiums and discounts and the difference between the reacquisition price and the net carrying value of refunded debt are deferred and amortized over the life of the bonds using the straight-line method. To conform to generally accepted accounting principles, bond premiums and discounts should be amortized using the effective interest method. The effect of this deviation is deemed to be immaterial to the fair presentation of the basic financial statements. Bond issuance costs are recognized as an outflow of resources in the fiscal year in which the bonds are issued.

In the governmental fund financial statements, the School District recognizes the proceeds of debt and premiums as other financing sources of the current period. Bond issuance costs are reported as debt service expenditures.

Pensions

For purposes of measuring the net pension liability, deferred outflows of resources and deferred inflows of resources related to pensions, and pension expense, information about the pension plan's fiduciary net position and additions to/deductions from the plan's fiduciary net position have been determined on the same basis as they are reported by the plan. For this purpose, benefit payments (including refunds of employee contributions) are recognized when due and payable in accordance with the benefit terms. Investments are reported at fair value.

Post-Employment Benefits Other than Pensions (OPEB)

For purposes of measuring the net OPEB liability, deferred outflows of resources and deferred inflows of resources related to OPEB, and OPEB expense, information about the fiduciary net position of the Georgia School Employees Post-Employment Benefit Fund (School OPEB Fund) and additions to/deductions from School OPEB Fund fiduciary net position have been determined on the same basis as they are reported by School OPEB Fund. For this purpose, benefit payments are recognized when due and payable in accordance with the benefit terms. Investments are reported at fair value.

Fund Balances

Fund balance for governmental funds is reported in classifications that comprise a hierarchy based primarily on the extent to which the government is bound to honor constraints on the specific purposes for which amounts in those funds can be spent.

The School District's fund balances are classified as follows:

Nonspendable consists of resources that cannot be spent either because they are in a nonspendable form or because they are legally or contractually required to be maintained intact.

Restricted consists of resources that can be used only for specific purposes pursuant constraints either (1) externally imposed by creditors, grantors, contributors, or laws and regulations of other governments or (2) imposed by law through constitutional provisions or enabling legislation.

Committed consists of resources that can be used only for specific purposes pursuant to constraints imposed by formal action of the Board. The Board is the School District's highest level of decision-making authority, and the formal action that is required to be taken to establish, modify, or rescind a

fund balance commitment is a resolution approved by the Board. Committed fund balance also should incorporate contractual obligations to the extent that existing resources in the fund have been specifically committed for use in satisfying those contractual requirements.

Assigned consists of resources constrained by the School District's intent to be used for specific purposes but are neither restricted nor committed. The intent should be expressed by (1) the Board or (2) the budget or finance committee, or the Superintendent, or designee, to assign amounts to be used for specific purposes.

Unassigned consists of resources within the general fund not meeting the definition of any aforementioned category. The general fund should be the only fund that reports a positive unassigned fund balance amount. In other governmental funds, it may be necessary to report a negative unassigned fund balance.

Use of Estimates

The preparation of the financial statements in conformity with accounting principles generally accepted in the United States requires management to make estimates and assumptions that affect the amounts reported in the financial statements and accompanying notes. Actual results may differ from those estimates.

Property Taxes

The Colquitt County Board of Commissioners adopted the property tax levy for the 2021 tax digest year (calendar year) on September 16, 2021 (levy date) based on property values as of January 1, 2021. Taxes were due on December 10, 2021 (lien date). Taxes collected within the current fiscal year or within 60 days after year-end on the 2021 tax digest are reported as revenue in the governmental funds for fiscal year 2022. The Colquitt County Tax Commissioner bills and collects the property taxes for the School District, withholds 2.5% of taxes collected as a fee for tax collection and remits the balance of taxes collected to the School District. Property tax revenues, at the fund reporting level, during the fiscal year ended June 30, 2022, for maintenance and operations amounted to \$9,828,492.65.

The tax millage rate levied for the 2021 tax digest year (calendar year) for the School District was as follows (a mill equals \$1 per thousand dollars of assessed value):

School Operations

9.091 mills

Additionally, Title Ad Valorem Tax revenues, at the fund reporting level, amounted to \$2,482,507.18 during fiscal year ended June 30, 2022.

Sales Taxes

Local Option Sales Tax revenue, at the fund reporting level, during the fiscal year amounted to \$7,445,525.93 and was recorded in the general fund. Local Option Sales Tax is to be used for the maintenance and operation of the School District.

Education Special Purpose Local Option Sales Tax (ESPLOST), at the fund reporting level, during the year amounted to \$7,438,436.82 and is to be used for capital outlay for educational purposes or debt service. This sales tax was authorized by local referendum and the sales tax must be re-authorized at least every five years.

NOTE 3: BUDGETARY DATA

The budget is a complete financial plan for the School District's fiscal year and is based upon careful estimates of expenditures together with probable funding sources. The budget is legally adopted each year for the general, debt service, and capital projects funds. There is no statutory prohibition regarding over expenditure of the budget at any level. The budget for all governmental funds, except the various school activity (principal) accounts, is prepared and adopted by fund, function and object. The legal level of budgetary control was established by the Board at the aggregate fund level. The budget for the general fund was prepared in accordance with accounting principles generally accepted in the United States of America.

The budgetary process begins with the School District's administration presenting an initial budget for the Board's review. The administration makes revisions as necessary based on the Board's guidelines, and a tentative budget is approved. After approval of this tentative budget by the Board, such budget is advertised at least once in a newspaper of general circulation in the locality, as well as the School District's website. At the next regularly scheduled meeting of the Board after advertisement, the Board receives comments on the tentative budget, makes revisions as necessary and adopts a final budget. The approved budget is then submitted, in accordance with provisions of O.C.G.A. §20-2-167(c), to the Georgia Department of Education. The Board may increase or decrease the budget at any time during the year. All unexpended budget authority lapses at fiscal year-end.

See the General Fund Schedule of Revenues, Expenditures and Changes in Fund Balances – Budget to Actual in the Supplementary Information Section for a detail of any over/under expenditures during the fiscal year under review.

NOTE 4: DEPOSITS, CASH EQUIVALENTS AND INVESTMENTS

Collateralization of Deposits

O.C.G.A. §45-8-12 provides that there shall not be on deposit at any time in any depository for a time longer than ten days a sum of money which has not been secured by surety bond, by guarantee of insurance, or by collateral. The aggregate of the face value of such surety bond and the market value of securities pledged shall be equal to not less than 110% of the public funds being secured after the deduction of the amount of deposit insurance. If a depository elects the pooled method (O.C.G.A. §45-8-13.1) the aggregate of the market value of the securities pledged to secure a pool of public funds shall be not less than 110% of the daily pool balance.

Acceptable security for deposits consists of any one of or any combination of the following:

- (1) Surety bond signed by a surety company duly qualified and authorized to transact business within the State of Georgia,
- (2) Insurance on accounts provided by the Federal Deposit Insurance Corporation,
- (3) Bonds, bills, notes, certificates of indebtedness or other direct obligations of the United States or of the State of Georgia,
- (4) Bonds, bills, notes, certificates of indebtedness or other obligations of the counties or municipalities of the State of Georgia,
- (5) Bonds of any public authority created by the laws of the State of Georgia, providing that the statute that created the authority authorized the use of the bonds for this purpose,

- (6) Industrial revenue bonds and bonds of development authorities created by the laws of the State of Georgia, and
- (7) Bonds, bills, notes, certificates of indebtedness, or other obligations of a subsidiary corporation of the United States government, which are fully guaranteed by the United States government both as to principal and interest or debt obligations issued by or securities guaranteed by the Federal Land Bank, the Federal Home Loan Bank, the Federal Intermediate Credit Bank, the Central Bank for Cooperatives, the Farm Credit Banks, the Federal Home Loan Mortgage Association, and the Federal National Mortgage Association.

Categorization of Deposits

Custodial credit risk is the risk that in the event of a bank failure, the School District's deposits may not be returned to it. The School District does not have a deposit policy for custodial credit risk. At June 30, 2022, the School District had deposits with a carrying amount of \$21,026,603.29, which includes \$165,490.23 in Certificates of Deposits that are reported as investments and a bank balance of \$28,082,693.07. The bank balances insured by Federal depository insurance were \$773,376.62.

At June 30, 2022, \$27,309,316.45 of the School District's bank balances was in the State's Secure Deposit Program (SDP).

The School District participates in the State's Secure Deposit Program (SDP), a multi-bank pledging pool. The SDP requires participating banks that accept public deposits in Georgia to operate under the policy and procedures of the program. The Georgia Office of State Treasurer (OST) sets the collateral requirements and pledging level for 3each covered depository. There are four tiers of collateralization levels specifying percentages of eligible securities to secure covered deposits: 25%, 50%, 75%, and 110%. The SDP also provides for collateral levels to be increased in the amount of up to 125% if economic or financial conditions warrants. The program lists the types of eligible criteria. The OST approves authorized custodians.

In accordance with the SDP, if a covered depository defaults, losses to public depositors are first satisfied with any applicable insurance, followed by demands of payment under any letters of credit or sale of the covered depository collateral. If necessary, any remaining losses are to be satisfied by assessments made against the other participating covered depositories. Therefore, for disclosure purposes, all deposits of the SDP are considered to be fully collateralized.

Reconciliation of cash and cash equivalents balances to carrying value of deposits:

Cash and cash equivalents	
Statement of Net Position	\$ 33,299,156.54
Statement of Fiduciary Net Position	34,243.74
Total cash and cash equivalents	33,333,400.28
Add:	
Deposits with original maturity of three months or more	
reported as investments	165,490.23
Less:	
Investment pools reported as cash and cash equivalents	
Georgia Fund 1	12,472,287.22
Total carrying value of deposits - June 30, 2022	\$ 21,026,603.29

Categorization of Cash Equivalents

The School District reported cash equivalents of \$12,472,287.22 in Georgia Fund 1, a local government investment pool, which is included in the cash balances above. Georgia Fund 1 is not registered with the SEC as an investment company and does not operate in a manner consistent with the SEC's Rule 2a-7 of the Investment Company Act of 1940. The investment is valued at the pool's share price, \$1.00 per share, which approximates fair value. The pool is an AAAf rated investment pool by Standard and Poor's. The weighted average maturity of Georgia Fund 1 may not exceed 60 days. The weighted average maturity for Georgia Fund 1 on June 30, 2022 was 43 days.

Georgia Fund 1, administered by the State of Georgia, Office of the State Treasurer, is not required to be categorized since the School District did not own any specific identifiable securities in the pool. The investment policy of the State of Georgia, Office of the State Treasurer for the Georgia Fund 1, does not provide for investment in derivatives or similar investments. Additional information on the Georgia Fund 1 is disclosed in the State of Georgia Annual Comprehensive Financial Report, which is publicly available at https://sao.georgia.gov/statewide-reporting/acfr.

Categorization of Investments

At June 30, 2022, the School District had the following investments:

				Investment Maturity	
Investment Type		Fair Value		Less Than 1 Year	
Equity Securities - Domestic					
MetLife, Inc. (MET)	\$	615,342.00	\$	615,342.00	
Brighthouse Financials, Inc. (BHF)		36,507.80		36,507.80	
Other Investments					
Mutual Funds		53,594.90		-	
Exchange - Traded Products		30,961.98	-	-	
Total Investments	\$	736,406.68	\$	651,849.80	

Fair Value of Investments

The School District measures and records its investments using fair value measurement guidelines established by generally accepted accounting principles. These guidelines recognize a three tiered fair value hierarchy, as follows:

Level 1: Quoted prices for identical investments in active markets;

Level 2: Observable inputs other than quoted market prices; and,

Level 3: Unobservable inputs.

At June 30, the School District has the following investments by fair value level:

Investments by fair value level:	Fair Value			Level 1	
Mutual Funds	\$	53,594.90	\$	53,594.90	
Exchange Traded Funds		30,961.98		30,961.98	
Equity Securities - Domestic		651,849.80	_	651,849.80	
Total investments by fair value level	\$	736,406.68	\$	736,406.68	

Interest Rate Risk

Interest rate risk is the risk that changes in interest rates of debt investment will adversely affect the fair value of an investment. The School District does not have a formal policy for managing interest rate risk.

Custodial Credit Risk

Custodial credit risk for investments is the risk that, in the event of the failure of the counterparty to a transaction, the School District will not be able to recover the value of the investment or collateral securities that are in the possession of an outside party. The School District does not have a formal policy for managing custodial credit risk.

At June 30, 2022, none of the School District's investments were exposed to custodial credit risks.

Concentration of Credit Risk

Concentration of credit risk is the risk of loss attributed to the magnitude of a government's investment in a single issuer. The School District does not have a formal policy for managing concentration of credit risk. More than 5% of the School District's investments is in MetLife, Inc. This investment is 83.6% of the School District's total investments.

NOTE 5: RESTRICTED ASSETS

The restricted assets represent the cash balance, totaling \$6,739.04 for the Revenue Bonds, Series 2021.

NOTE 6: CAPITAL ASSETS

The following is a summary of changes in the capital assets for governmental activities during the fiscal year:

year.		Balances						Balances
	_	July 1, 2021	_	Increases	Decreases			June 30, 2022
Governmental Activities Capital Assets, Not Being Depreciated: Land	\$	1,716,501.77	¢	- \$			\$	1,716,501.77
Land	٧.	1,710,301.77	- ۲ -	¥			_ ~ _	1,710,301.77
Capital Assets Being Depreciated:								
Buildings and Improvements		199,106,772.23		-		-		199,106,772.23
Equipment		13,553,062.66		2,032,916.10	383,9	07.00		15,202,071.76
Land Improvements		6,930,372.65		-		-		6,930,372.65
Less Accumulated Depreciation for:								
Buildings and Improvements		47,689,845.77		3,399,725.70		-		51,089,571.47
Equipment		7,815,410.99		798,328.33	381,3	00.50		8,232,438.82
Land Improvements		3,135,990.26	_	225,414.31		-		3,361,404.57
Total Capital Assets,								
Being Depreciated, Net		160,948,960.52		(2,390,552.24)	2.6	06.50		158,555,801.78
being bepresiated, wet	-	100,5 10,5 00.51	-	(2)330)332.2.17		00.00		130,333,601.76
Governmental Activities								
Capital Assets - Net	\$	162,665,462.29	\$_	(2,390,552.24) \$	2,6	06.50	\$_	160,272,303.55
Command was a dament in the command	~ ~ 1 ~	£ :	£_11					
Current year depreciation expen	se L	by function is as	1011	iows:				
Instruction					\$	2,49	92,1	05.94
Support Services			_	67.004.54				
Pupil Services			\$	67,994.51				
Educational Media Se		S		135,989.03				
General Administration				16,998.63				
School Administration				169,986.29				
Business Administrati				132,465.60				
Maintenance and Ope				508,737.31				
Student Transportation	n Se	rvices	_	414,411.86				83.23
Food Services					_	48	34,7	79.17
					\$	4,42	23,4	68.34
					· -			

NOTE 7: INTERFUND TRANSFERS

Interfund transfers for the year ended June 30, 2022, consisted of the following:

	 Transfers From				
Transfers to	 General Fund	Ca	pital Projects Fund		
Capital Projects Fund Debt Service Fund	\$ 1,230,756.06	\$	- 6,739.04		
	\$ 1,230,756.06	\$	6,739.04		

Transfers are used to move property tax revenues collected by the general fund to capital projects fund as supplemental funding source for energy efficiency lease and intergovernmental agreement payments. Transfers were also made from capital projects to debt service to cover restricted cash related to a debt payment.

NOTE 8: LONG-TERM LIABILITIES

The changes in long-term liabilities during the fiscal year for governmental activities were as follows:

		Gov	ernmental Activities	5	
	Balance			Balance	Due Within
	July 1, 2021	Additions	Deductions	June 30, 2022	One Year
General Obligation (G.O.) Bonds	\$ 12,635,000.00 \$	- \$	4,510,000.00 \$	8,125,000.00 \$	4,605,000.00
Unamortized Bond Premiums	-	1,397,860.10	147,143.17	1,250,716.93	147,143.17
Leases	220,349.28	-	220,349.28	-	-
Energy Efficiency Leases	10,330,525.00	-	10,330,525.00	-	-
Intergovernmental Agreement	-	8,630,000.00	180,000.00	8,450,000.00	700,000.00
Compensated Absences(1)	316,242.22	369,964.59	361,974.24	324,232.57	
	\$ 23,502,116.50 \$	10,397,824.69 \$	15,749,991.69 \$	18,149,949.50 \$	5,452,143.17

General Obligation Bonds

The School District's bonded debt consists of general obligation bonds that are generally noncallable with interest payable semiannually. Bond proceeds primarily pay for acquiring or constructing capital facilities. The School District repays general obligation bonds from voter-approved sales taxes. General obligation bonds are direct obligations and pledge the full faith and credit of the School District.

The School District had no unused line of credit or outstanding notes from direct borrowings and direct placements related to governmental activities as of June 30, 2022. In the event the entity is unable to make the principal and interest payments using proceeds from the Education Special Purpose Local Option Sales Tax (ESPLOST), the debt will be satisfied from a direct annual ad valorem tax levied upon all taxable property within the School District. Additional security is provided by the State of Georgia Intercept Program which allows for state appropriations entitled to the School District to be transferred to the Debt Service Account Custodian for the payment of debt.

Of the total amount originally authorized, \$2,000,000.00 remains unissued. General obligation bonds currently outstanding are as follows:

	Interest		Maturity			Amount
Description	Rates	Issue Date	Date	Amount Issued		Outstanding
General Government - Series 2016	2.18%	6/21/2016	1/31/2024 \$	8,000,000.00	Ş	2,900,000.00
General Government - Series 2017	2.06%	1/5/2017	1/31/2024	10,000,000.00		3,775,000.00
General Government - Series 2018	1.99%	1/9/2018	1/31/2024	4,000,000.00	_	1,450,000.00
			\$	22,000,000.00	\$_	8,125,000.00

The following schedule details debt service requirements to maturity for the School District's total general obligation bonds payable:

	 General Obligation Debt					
Fiscal Year Ended June 30:	Principal		Interest			
2023	\$ 4,605,000.00	\$	136,018.93			
2024	3,520,000.00		37,686.52			
		_	_			
Total Principal and Interest	\$ 8,125,000.00	\$	173,705.45			

Intergovernmental Agreement

The School District entered into a contract with the South Georgia Governmental Services Authority, dated October 28, 2021, for the issuance of revenue bonds to provide funds for the pay-off of the 2014 and 2015 energy efficiency leases held by Ameris Bank. Under the terms of the contract, the South Georgia Governmental Services Authority issued \$8,630,000.00 in revenue bonds on behalf of the School District. The obligation of the School District is absolute and unconditional so long as any of the bonds remain outstanding. Under the contract, the School District will exercise its power of taxation to the extent necessary to pay the amounts required to be paid by the contract.

Additional security is provided by the State of Georgia Intercept Program which allows for state appropriations entitled to the School District to be transferred to the Debt Service Account Custodian for the payment of debt.

The School District refunded the energy efficiency lease to reduce its total debt service payments over the next 9 years by \$1,574,642.96 and to obtain an economic gain (difference between the present values of the debt service payments on the old and new debt) of \$1,062,892.54.

Debt currently outstanding under the intergovernmental agreement is as follows:

	Interest		Maturity				Amount
Purpose	Rates	Issue Date	Date		Amount Issued		Outstanding
						•	
Refunding Revenue Bonds, Series 2021	3.00% - 5.00%	10/28/2021	12/15/2030	\$_	8,630,000.00	\$	8,450,000.00

The following is a schedule of total intergovernmental agreement payments:

					Unamortized
Fiscal Year Ended June 30:		Principal	Interest	_	Bond Premium
2023	\$	700,000.00 \$	356,050.00	\$	147,143.17
2024		775,000.00	319,175.00		147,143.17
2025		850,000.00	278,550.00		147,143.17
2026		900,000.00	234,800.00		147,143.17
2027		1,020,000.00	186,800.00		147,143.17
2028 - 2031	_	4,205,000.00	291,350.00		515,001.08
Total Principal and Interest	\$_	8,450,000.00 \$	1,666,725.00	\$_	1,250,716.93

Compensated Absences

Compensated absences represent obligations of the School District relating to employees' rights to receive compensation for future absences based upon service already rendered. This obligation relates only to vesting accumulating leave in which payment is probable and can be reasonably estimated. Typically, the general fund is the fund used to liquidate this long-term debt. The School District uses the vesting method to compute compensated absences.

NOTE 9: RISK MANAGEMENT

Insurance

The School District is exposed to various risks of loss related to torts; theft of, damage to and destruction of assets; errors or omissions; job related illness or injuries to employees; and natural disasters.

Georgia School Boards Association Risk Management Fund

The School District participates in the Georgia School Boards Association Risk Management Fund (the Fund), a public entity risk pool organized on August 1, 1994, to develop and administer a plan to reduce risk of loss on account of general liability, motor vehicle liability, errors and omissions liability, cyber risk and property damage, including safety engineering and other loss prevention and control techniques, and to administer the Fund including the processing and defense of claims brought against members of the Fund. The School District pays an annual contribution to the Fund for coverage. Reinsurance is provided to the Fund through agreements by the Fund with insurance companies according to their specialty for property (including coverage for flood and earthquake), machinery breakdown, general liability, errors and omissions, crime, cyber risk and automobile risks. Reinsurance limits and retentions vary by line of coverage.

Workers' Compensation

Georgia School Boards Association Workers' Compensation Fund

The School District participates in the Georgia School Boards Association Workers' Compensation Fund (the Fund), a public entity risk pool organized on July 1, 1992, to develop, implement, and administer a program to reduce the risk of loss from employee accidents. The School District pays an annual contribution to the Fund for coverage. The Fund provides statutory limits of coverage for Workers' Compensation coverage and a \$2,000,000 limit per occurrence for Employers' Liability coverage. Excess insurance coverage is provided through an agreement between the Fund and the Safety National Casualty Corporation to limit the Fund's exposure to large losses.

Unemployment Compensation

The School District is self-insured with regard to unemployment compensation claims. The School District accounts for claims within the general fund with expenses/expenditures and liability being reported when it is probable that a loss has occurred, and the amount of that loss can be reasonably estimated.

Changes in the unemployment compensation claims liability during the last two fiscal years are as follows:

		Beginning		Claims and				
		of Year		Changes in		Claims		End of Year
		Liability		Estimates		Paid		Liability
	_		·		•		_	
2021	\$	-	\$	7,972.52	\$	7,972.52	\$	-
2022	\$	-	\$	27,196.81	\$	27,196.81	\$	-

Surety Bond

The School District purchased a surety bond to provide additional insurance coverage as follows:

Position Covered	 Amount
Superintendent	\$ 100 000 00

NOTE 10: FUND BALANCE CLASSIFICATION DETAILS

The School District's financial statements include the following amounts presented in the aggregate at June 30, 2022:

Nonspendable				
Inventories			\$	419,164.16
Restricted				
Bus Replacement	\$	19,882.20		
Continuation of Federal Programs		2,443,204.23		
Capital Projects		1,208.18		
Debt Service	_	7,213,628.58	_	9,677,923.19
Assigned				
School Activity Accounts				1,124,473.86
Unassigned			-	26,503,700.39
Fund Balance, June 30, 2022			\$	37,725,261.60

When multiple categories of fund balance are available for an expenditure, the School District will start with the most restricted category and spend those funds first before moving down to the next category with available funds.

NOTE 11: SIGNIFICANT CONTINGENT LIABILITIES

Federal Grants

Amounts received or receivable principally from the Federal government are subject to audit and review by grantor agencies. This could result in requests for reimbursement to the grantor agency for any costs which are disallowed under grant terms. Any disallowances resulting from the grantor audit may become a liability of the School District. However, the School District believes that such disallowances, if any, will be immaterial to its overall financial position.

Litigation

The School District is a defendant in various legal proceedings pertaining to matters incidental to the performance of routine School District operations. The ultimate disposition of these proceedings is not presently determinable but is not believed to have a material adverse effect on the financial condition of the School District.

NOTE 12: OTHER POST-EMPLOYMENT BENEFITS (OPEB)

Georgia School Personnel Post-Employment Health Benefit Fund

Plan Description: Certified teachers and non-certified public school employees of the School District as defined in §20-2-875 of the Official Code of Georgia Annotated (O.C.G.A.) are provided OPEB through the School OPEB Fund - a cost-sharing multiple-employer defined benefit post-employment healthcare plan, reported as an employee trust fund and administered by a Board of Community Health (Board). Title 20 of the O.C.G.A. assigns the authority to establish and amend the benefit terms of the group health plan to the Board.

Benefits Provided: The School OPEB Fund provides healthcare benefits for retirees and their dependents due under the group health plan for public school teachers, including librarians, other certified employees of public schools, regional educational service agencies and non-certified public school employees. Retiree medical eligibility is attained when an employee retires and is immediately eligible to draw a retirement annuity from Employees' Retirement System (ERS), Georgia Judicial Retirement System (JRS), Legislative Retirement System (LRS), Teachers Retirement System (TRS) or Public School Employees Retirement System (PSERS). If elected, dependent coverage starts on the same day as retiree coverage. Medicare-eligible retirees are offered Standard and Premium Medicare Advantage plan options. Non-Medicare eligible retiree plan options include Health Reimbursement Arrangement (HRA), Health Maintenance Organization (HMO) and a High Deductible Health Plan (HDHP). The School OPEB Fund also pays for administrative expenses of the fund. By law, no other use of the assets of the School OPEB Fund is permitted.

Contributions: As established by the Board, the School OPEB Fund is substantially funded on a payas-you-go basis; that is, annual cost of providing benefits will be financed in the same year as claims occur. Contributions to the School OPEB Fund from the School District were \$2,095,980.00 for the year ended June 30, 2022. Active employees are not required to contribute to the School OPEB Fund.

OPEB Liabilities, OPEB Expense, and Deferred Outflows of Resources and Deferred Inflows of Resources Related to OPEB

At June 30, 2022, the School District reported a liability of \$65,202,447.00 for its proportionate share of the net OPEB liability. The net OPEB liability was measured as of June 30, 2021. The total OPEB liability used to calculate the net OPEB liability was based on an actuarial valuation as of June 30, 2020. An expected total OPEB liability as of June 30, 2021 was determined using standard roll-forward techniques. The School District's proportion of the net OPEB liability was actuarially determined based on employer contributions during the fiscal year ended June 30, 2021. At June 30, 2021, the School District's proportion was 0.602008%, which was an increase of 0.002131% from its proportion measured as of June 30, 2020.

For the year ended June 30, 2022, the School District recognized OPEB expense of (\$1,106,880.00). At June 30, 2022, the School District reported deferred outflows of resources and deferred inflows of resources related to OPEB from the following sources:

	ОРЕВ	
	Deferred Deferre	ed
	Outflows of Inflows	of
	Resources Resource	ces
Differences between expected and actual experience	\$ - \$ 29,771,23	30.00
Changes of assumptions	11,939,574.00 5,320,4	78.00
Net difference between projected and actual earnings on OPEB plan investments	- 103,39	90.00
Changes in proportion and differences between School District contributions and proportionate share of contributions	665,771.00 3,516,53	31.00
School District contributions subsequent to the measurement date	2,095,980.00	-
Total	\$ 14,701,325.00 \$ 38,711,62	29.00

School District contributions subsequent to the measurement date are reported as deferred outflows of resources and will be recognized as a reduction of the net OPEB liability in the year ended June 30, 2023. Other amounts reported as deferred outflows of resources and deferred inflows of resources related to OPEB will be recognized in OPEB expense as follows:

Year Ended June 30:	_	OPEB
2023	\$	(6,734,377.00)
2024	\$	(6,201,383.00)
2025	\$	(4,789,938.00)
2026	\$	(3,504,505.00)
2027	\$	(3,797,905.00)
2028	\$	(1,078,176.00)

Actuarial Assumptions: The total OPEB liability as of June 30, 2021 was determined by an actuarial valuation as of June 30, 2020 using the following actuarial assumptions and other inputs, applied to all periods included in the measurement and rolled forward to the measurement date of June 30, 2021:

OPEB:

Inflation		2.50%		
Salary increases		3.00% – 8.75%, including inflation		
Long-term expec	cted rate of return	7.00%, compounded annually, net of		
Healthcare cost trend rate		investment expense, and including inflation		
Pre-Medicar	e Eligible	6.75%		
Medicare Eli	gible	5.13%		
Ultimate trend r	ate			
Pre-Medicar	e Eligible	4.50%		
Medicare Eli	gible	4.50%		
Year of Ultimate	trend rate			
Pre-Medicar	e Eligible	2029		
Medicare Eli	igible	2023		

Mortality rates were based on the Pub-2010 Mortality Tables for Males or Females, as appropriate, as follows:

- For TRS members: Post-retirement mortality rates for service retirements and beneficiaries were based on the Pub-2010 Teachers Headcount Weighted Below Median Healthy Retiree mortality table (ages set forward one year and adjusted 106%) with the MP-2019 Projection scale applied generationally. The rates of improvement were reduced by 20% for all years prior to the ultimate rate. Post-retirement mortality rates for disability retirements were based on the Pub-2010 Teachers Mortality Table for Disabled Retirees (ages set forward one year and adjusted 106%) with the MP- 2019 Projection scale applied generationally. The rates of improvement were reduced by 20% for all years prior to the ultimate rate. The Pub-2010 Teachers Headcount Weighted Below Median Employee mortality table with ages set forward one year and adjusted 106% was used for death prior to retirement. Future improvement in mortality rates was assumed using the MP-2019 projection scale generationally. These rates of improvement were reduced by 20% for all years prior to the ultimate rate.
- For PSERS members: Pre-retirement mortality rates were based on the Pub-2010 General Employee Mortality Table, with no adjustment, with the MP-2019 Projections scale applied generationally. Post-retirement mortality rates for service retirements were based on the Pub-2010 General Healthy Annuitant Mortality Table (ages set forward one year and adjusted 105% for males and 108% for females) with the MP-2019 Projection scale applied generationally. Post-retirement mortality rates for disability retirements were based on the Pub-2010 General Disabled Mortality Table (ages set back three years for males and adjusted 103% for males and 106% for females) with the MP-2019 Projections scaled applied

generationally. Post-retirement mortality rates for beneficiaries were based on the Pub-2010 General Contingent Survivor Mortality Table (ages set forward two years and adjust 106% for males and 158% for females) with the MP-2019 Project scale applied generationally.

The actuarial assumptions used in the June 30, 2020 valuation were based on the results of an actuarial experience study for the pension systems, which covered the five-year period ending June 30, 2018, with the exception of the assumed annual rate of inflation which was changed from 2.75% to 2.50%, effective with the June 30, 2018 valuation.

The remaining actuarial assumptions (e.g., initial per capita costs, health care cost trends, rate of plan participation, rates of plan election, etc.) used in the June 30, 2020 valuation were based on a review of recent plan experience done concurrently with the June 30, 2020 valuation.

Projection of benefits for financial reporting purposes are based on the substantive plan (the plan as understood by the employer and plan members) and include the types of benefits provided at the time of each valuation and the historical pattern of sharing of benefit costs between the employer and plan members to that point. The actuarial methods and assumptions used include techniques that are designed to reduce the effects of short-term volatility in actuarial accrued liabilities and the actuarial value of assets, consistent with the long-term perspective of the calculation.

The long-term expected rate of return on OPEB plan investments was determined using a log-normal distribution analysis in which best-estimate ranges of expected future real rates of return (expected nominal returns, net of investment expense and the assumed rate of inflation) are developed for each major asset class. These ranges are combined to produce the long-term expected rate of return by weighting the expected future real rates of return by the target asset allocation percentage and by adding expected inflation. The target allocation and best estimates of arithmetic real rates of return for each major asset class are summarized in the following table:

Asset class	Target allocation	Long-Term Expected Real Rate of Return*
Fixed income	30.00%	0.14%
Equities	70.00%	9.20%
Total	100.00%	

^{*}Net of Inflation

Discount Rate: In order to measure the total OPEB liability for the School OPEB, a single equivalent interest rate of 2.20% was used as the discount rate, as compared with last year's rate of 2.22%. This is comprised mainly of the yield or index rate for 20 year tax-exempt general obligation bonds with an average rating of AA or higher (2.16% per the Municipal Bond Index Rate). The projection of cash flows used to determine the discount rate assumed that contributions from members and from the employers will be made at the current level as averaged over the last five years, adjusted for annual projected changes in headcount. Projected future benefit payments for all current plan members were projected through 2145.

Sensitivity of the School District's Proportionate Share of the Net OPEB Liability to Changes in the Discount Rate: The following presents the School District's proportionate share of the net OPEB liability calculated using the discount rate of 2.20%, as well as what the School District's proportionate share of the net OPEB liability would be if it were calculated using a discount rate that is 1-percentage-point lower (1.20%) or 1-percentage-point higher (3.20%) than the current discount

rate:

	1% Decrease	Current Discount Rate	1% Increase
	(1.20%)	(2.20%)	(3.20%)
School District's proportionate			
share of the Net OPEB liability	\$ 74,541,019.00	\$ 65,202,447.00	\$ 57,385,178.00

Sensitivity of the School District's Proportionate share of the Net OPEB Liability to Changes in the Healthcare Cost Trend Rates: The following presents the School District's proportionate share of the net OPEB liability, as well as what the School District's proportionate share of the net OPEB liability would be if it were calculated using healthcare cost trend rates that are 1-percentage-point lower or 1-percentage-point higher than the current healthcare cost trend rates:

		Current Healthcare				
	_	1% Decrease	_	Cost Trend Rate	-	1% Increase
School District's proportionate						
share of the Net OPEB liability	\$	55,326,804.00	\$	65,202,447.00	\$	77,547,777.00

OPEB Plan Fiduciary Net Position: Detailed information about the OPEB plan's fiduciary net position is available in the Annual Comprehensive Financial Report, which is publicly available at https://sao.georgia.gov/statewide-reporting/acfr.

NOTE 13: RETIREMENT PLANS

The School District participates in various retirement plans administered by the State of Georgia, as further explained below.

Teachers Retirement System of Georgia (TRS)

Plan Description: All teachers of the School District as defined in O.C.G.A §47-3-60 and certain other support personnel as defined by O.C.G.A. §47-3-63 are provided a pension through the Teachers Retirement System of Georgia (TRS). TRS, a cost-sharing multiple-employer defined benefit pension plan, is administered by the TRS Board of Trustees (TRS Board). Title 47 of the O.C.G.A. assigns the authority to establish and amend the benefit provisions to the State Legislature. The Teachers Retirement System of Georgia issues a publicly available separate financial report that can be obtained at www.trsga.com/publications.

Benefits Provided: TRS provides service retirement, disability retirement, and death benefits. Normal retirement benefits are determined as 2% of the average of the employee's two highest paid consecutive years of service, multiplied by the number of years of creditable service up to 40 years. An employee is eligible for normal service retirement after 30 years of creditable service, regardless of age, or after 10 years of service and attainment of age 60. Ten years of service is required for disability and death benefits eligibility. Disability benefits are based on the employee's creditable service and

compensation up to the time of disability. Death benefits equal the amount that would be payable to the employee's beneficiary had the employee retired on the date of death. Death benefits are based on the employee's creditable service and compensation up to the date of death.

Contributions: Per Title 47 of the O.C.G.A., contribution requirements of active employees and participating employers, as actuarially determined, are established and may be amended by the TRS Board. Pursuant to O.C.G.A. §47-3-63, the employer contributions for certain full-time public school support personnel are funded on behalf of the employer by the State of Georgia. Contributions are expected to finance the costs of benefits earned by employees during the year, with an additional amount to finance any unfunded accrued liability. Employees were required to contribute 6.00% of their annual pay during fiscal year 2022. The School District's contractually required contribution rate for the year ended June 30, 2022 was 19.81% of annual School District payroll, of which 19.77% of payroll was required from the School District and 0.04% of payroll was required from the State. For the current fiscal year, employer contributions to the pension plan were \$11,202,626.37 and \$24,285.40 from the School District and the State, respectively.

Employees' Retirement System

Plan Description: The Employees' Retirement System of Georgia (ERS) is a cost-sharing multiple-employer defined benefit pension plan established by the Georgia General Assembly during the 1949 Legislative Session for the purpose of providing retirement allowances for employees of the State of Georgia and its political subdivisions. ERS is directed by a Board of Trustees. Title 47 of the O.C.G.A. assigns the authority to establish and amend the benefit provisions to the State Legislature. ERS issues a publicly available financial report that can be obtained at www.ers.ga.gov/financials.

Benefits Provided: The ERS Plan supports three benefit tiers: Old Plan, New Plan, and Georgia State Employees' Pension and Savings Plan (GSEPS). Employees under the old plan started membership prior to July 1, 1982 and are subject to plan provisions in effect prior to July 1, 1982. Members hired on or after July 1, 1982 but prior to January 1, 2009 are new plan members subject to modified plan provisions. Effective January 1, 2009, new state employees and rehired state employees who did not retain membership rights under the Old or New Plans are members of GSEPS. ERS members hired prior to January 1, 2009 also have the option to irrevocably change their membership to GSEPS.

Under the old plan, the new plan, and GSEPS, a member may retire and receive normal retirement benefits after completion of 10 years of creditable service and attainment of age 60 or 30 years of creditable service regardless of age. Additionally, there are some provisions allowing for early retirement after 25 years of creditable service for members under age 60.

Retirement benefits paid to members are based upon the monthly average of the member's highest 24 consecutive calendar months, multiplied by the number of years of creditable service, multiplied by the applicable benefit factor. Annually, postretirement cost-of-living adjustments may also be made to members' benefits, provided the members were hired prior to July 1, 2009. The normal retirement pension is payable monthly for life; however, options are available for distribution of the member's monthly pension, at reduced rates, to a designated beneficiary upon the member's death. Death and disability benefits are also available through ERS.

Contributions: Member contributions under the old plan are 4.00% of annual compensation, up to \$4,200.00, plus 6.00% of annual compensation in excess of \$4,200.00. Under the old plan, the state pays member contributions in excess of 1.25% of annual compensation. Under the old plan, these state contributions are included in the members' accounts for refund purposes and are used in the

computation of the members' earnable compensation for the purpose of computing retirement benefits. Member contributions under the new plan and GSEPS are 1.25% of annual compensation. The School District's total required contribution rate for the year ended June 30, 2022 was 24.63% of annual covered payroll for old and new plan members and 21.57% for GSEPS members. Contributions are expected to finance the costs of benefits earned by employees during the year, with an additional amount to finance any unfunded accrued liability. Employer contributions to the pension plan were \$36,519.58 for the current fiscal year.

Public School Employees Retirement System (PSERS)

Plan Description: PSERS is a cost-sharing multiple-employer defined benefit pension plan established by the Georgia General Assembly in 1969 for the purpose of providing retirement allowances for public school employees who are not eligible for membership in the Teachers Retirement System of Georgia. The ERS Board of Trustees, plus two additional trustees, administers PSERS. Title 47 of the O.C.G.A. assigns the authority to establish and amend the benefit provisions to the State Legislature. PSERS issues a publicly available financial report that can be obtained at www.ers.ga.gov/financials.

Benefits Provided: A member may retire and elect to receive normal monthly retirement benefits after completion of ten years of creditable service and attainment of age 65. A member may choose to receive reduced benefits after age 60 and upon completion of ten years of service.

Upon retirement, the member will receive a monthly benefit of \$15.50, multiplied by the number of years of creditable service. Death and disability benefits are also available through PSERS. Additionally, PSERS may make periodic cost-of-living adjustments to the monthly benefits. Upon termination of employment, member contributions with accumulated interest are refundable upon request by the member. However, if an otherwise vested member terminates and withdraws his/her member contribution, the member forfeits all rights to retirement benefits.

Contributions: The general assembly makes an annual appropriation to cover the employer contribution to PSERS on behalf of local school employees (bus drivers, cafeteria workers, and maintenance staff). The annual employer contribution required by statute is actuarially determined and paid directly to PSERS by the State Treasurer in accordance with O.C.G.A. §47-4-29(a) and 60(b). Contributions are expected to finance the costs of benefits earned by employees during the year, with an additional amount to finance any unfunded accrued liability.

Individuals who became members prior to July 1, 2012 contribute \$4 per month for nine months each fiscal year. Individuals who became members on or after July 1, 2012 contribute \$10 per month for nine months each fiscal year. The State of Georgia, although not the employer of PSERS members, is required by statute to make employer contributions actuarially determined and approved and certified by the PSERS Board of Trustees. The current fiscal year contribution was \$197,250.00.

Pension Liabilities, Pension Expense, and Deferred Outflows of Resources and Deferred Inflows of Resources Related to Pensions

At June 30, 2022, the School District reported a liability of \$37,780,808.00 for its proportionate share of the net pension liability for TRS (\$37,610,349.00) and ERS (\$170,459.00).

The TRS net pension liability reflected a reduction for support provided to the School District by the State of Georgia for certain public school support personnel. The amount recognized by the School District as its proportionate share of the net pension liability, the related State of Georgia support, and the total portion of the net pension liability that was associated with the School District were as follows:

School District's proportionate share of the net pension liability	\$	37,610,349.00
State of Georgia's proportionate share of the net pension liability associated with the School District	_	87,913.00
Total	\$	37,698,262.00

The net pension liability for TRS and ERS was measured as of June 30, 2021. The total pension liability used to calculate the net pension liability was based on an actuarial valuation as of June 30, 2020. An expected total pension liability as of June 30, 2021 was determined using standard roll-forward techniques. The School District's proportion of the net pension liability was based on contributions to TRS and ERS during the fiscal year ended June 30, 2021.

At June 30, 2021, the School District's TRS proportion was 0.425248%, which was an increase of 0.006372% from its proportion measured as of June 30, 2020. At June 30, 2021, the School District's ERS proportion was 0.007288%, which was an increase of 0.000467% from its proportion measured as of June 30, 2020.

At June 30, 2022, the School District did not have a PSERS liability for a proportionate share of the net pension liability because of a Special Funding Situation with the State of Georgia, which is responsible for the net pension liability of the plan. The amount of the State's proportionate share of the net pension liability associated with the School District is \$139,878.00.

The PSERS net pension liability was measured as of June 30, 2021. The total pension liability used to calculate the net pension liability was based on an actuarial valuation as of June 30, 2020. An expected total pension liability as of June 30, 2021 was determined using standard roll-forward techniques. The State's proportion of the net pension liability associated with the School District was based on actuarially determined contributions paid by the State during the fiscal year ended June 30, 2021.

For the year ended June 30, 2022, the School District recognized pension expense of \$821,182.92 for TRS, \$52,904.34 for ERS and \$1,471.00 for PSERS and revenue of (\$62,029.00) for TRS and \$1,471.00 for PSERS. The revenue is support provided by the State of Georgia. For TRS the State of Georgia support is provided only for certain support personnel.

At June 30, 2022, the School District reported deferred outflows of resources and deferred inflows of resources related to pensions from the following sources:

		-			ERS			
	_	Deferred		Deferred	-	Deferred		Deferred
		Outflows of		Inflows of		Outflows of		Inflows of
	_	Resources		Resources	_	Resources	_	Resources
Differences between expected and actual experience	\$	8,975,025.00	\$	-	\$	4,034.00	\$	-
Changes of assumptions		7,279,361.00		-		49,087.00		-
Net difference between projected and actual earnings on pension plan investments		-		55,013,317.00		-		157,545.00
Changes in proportion and differences between School District contributions and proportionate share of contributions		1,007,787.00		1,098,495.00		22,029.00		-
School District contributions subsequent to the measurement date	_	11,202,626.37			-	36,519.58	_	
Total	\$_	28,464,799.37	\$	56,111,812.00	\$	111,669.58	\$_	157,545.00

The School District contributions subsequent to the measurement date for TRS and for ERS are reported as deferred outflows of resources and will be recognized as a reduction of the net pension liability in the year ended June 30, 2023. Other amounts reported as deferred outflows of resources and deferred inflows of resources related to pensions will be recognized in pension expense as follows:

Year Ended June 30:	TRS		_	ERS
	-	_	-	
2023	\$	(7,738,618.00)	\$	16,755.00
2024	\$	(7,331,127.00)	\$	(18,781.00)
2025	\$	(10,406,569.00)	\$	(38,287.00)
2026	\$	(13,373,325.00)	\$	(42,082.00)

Actuarial Assumptions: The total pension liability as of June 30, 2021 was determined by an actuarial valuation as of June 30, 2020, using the following actuarial assumptions, applied to all periods included in the measurement:

Teachers Retirement System:

Inflation	2.50%
Salary increases	3.00% – 8.75%, average, including inflation
Investment rate of return	7.25%, net of pension plan investment expense, including inflation
Post-retirement benefit increases	1.50% semi-annually

Post-retirement mortality rates for service retirements and beneficiaries were based on the Pub-2010 Teachers Headcount Weighted Below Median Healthy Retiree mortality table (ages set forward one year and adjusted 106%) with the MP-2019 Projection scale applied generationally. The rates of improvement were reduced by 20% for all years prior to the ultimate rate. Post-retirement mortality rates for disability retirements were based on the Pub-2010 Teachers Mortality Table for Disabled Retirees (ages set forward one year and adjusted 106%) with the MP-2019 Projection scale applied generationally. The rates of improvement were reduced by 20% for all years prior to the ultimate rate. The Pub-2010 Teachers Headcount Weighted Below Median Employee mortality table with ages set forward one year and adjusted 106% as used for death prior to retirement. Future improvement in mortality rates was assumed using the MP-2019 projection scale generationally. These rates of improvement were reduced by 20% for all years prior to the ultimate rate.

The actuarial assumptions used in the June 30, 2020 valuation were based on the results of an actuarial experience study for the period July 1, 2013 – June 30, 2018.

Employees' Retirement System:

Inflation	2.50%
Salary increases	3.00% - 6.75%, including inflation
Investment rate of return	7.00%, net of pension plan investment expense, including inflation

Mortality rates are as follows:

- The Pub-2010 General Employee Table, with no adjustments, projected generationally with the MP-2019 scale is used for both males and females while in active service.
- The Pub-2010 Family of Tables projected generationally with the MP-2019 Scale and with further adjustments are used for post-retirement mortality assumptions as follows:

Participant Type	Membership Table	Set Forward (+) / Setback (-)		Adjustment	to Rates
Service Retirees	General Healthy Annuitant	Male: +1; Fema	le: +1 M	lale: 105%; F	emale: 108%
Disability Retirees	General Disabled	Male: -3; Fema	le: 0 M	lale: 103%; F	emale: 106%
Beneficiaries	General Contingent Survivors	Male: +2; Fema	le: +2 M	lale: 106%; F	emale: 105%

The actuarial assumptions used in the June 30, 2020 valuation were based on the results of an actuarial experience study for the period July 1, 2014 – June 30, 2019.

Public School Employees Retirement System:

Inflation	2.50%
Salary increases	N/A
Investment rate of return	7.00%, net of pension plan investment expense, including inflation
Post-retirement benefit increases	1.50% semi-annually

Mortality rates are as follows:

- The Pub-2010 General Employee Table, with no adjustments, projected generationally with the MP-2019 scale is used for both males and females while in active service.
- The Pub-2010 Family of Tables projected generationally with the MP-2019 Scale and with further adjustments are used for post-retirement mortality assumptions as follows:

Participant Type	Membership Table	Set Forward (+) / Setback (-)	Adjustment to Rates
Service Retirees	General Healthy Below -		
	Median Annuitant	Male: +2; Female: +2	Male: 101%; Female: 103%
Disability Retirees	General Disabled	Male: -3; Female: 0	Male: 103%; Female: 106%
Beneficiaries	General Below - Median		
	Contingent Survivors	Male: +2; Female: +2	Male: 104%; Female: 99%

The actuarial assumptions used in the June 30, 2020 valuation were based on the results of an actuarial experience study for the period July 1, 2014 – June 30, 2019.

The long-term expected rate of return on TRS, ERS and PSERS pension plan investments was determined using a log-normal distribution analysis in which best-estimate ranges of expected future real rates of return (expected returns, net of pension plan investment expense and inflation) are developed for each major asset class. These ranges are combined to produce the long-term expected rate of return by weighting the expected future real rates of return by the target asset allocation percentage and by adding expected inflation. The target allocation and estimates of arithmetic real rates of return for each major asset class are summarized in the following table:

Asset class	TRS Target allocation	Long-term expected real rate of return*	ERS/PSERS Target allocation	Long-term expected real rate of return*
Fixed income	30.00%	(0.80)%	30.00%	(1.50)%
Domestic large stocks	46.30%	9.30%	46.40%	9.20%
Domestic small stocks	1.20%	13.30%	1.10%	13.40%
International developed market stocks	11.50%	9.30%	11.70%	9.20%
International emerging market stocks	6.00%	11.30%	5.80%	10.40%
Alternative	5.00%	10.60%	5.00%	10.60%
Total	100.00%		100.00%	

^{*} Rates shown are net of inlation

Discount Rate: The discount rate used to measure the total TRS pension liability was 7.25%. The discount rate used to measure the total ERS and PSERS pension liability was 7.00%. The projection of cash flows used to determine the discount rate assumed that plan member contributions will be made at the current contribution rate and that employer and nonemployer contributions will be made at rates equal to the difference between actuarially determined contribution rates and the member rate. Based on those assumptions, the TRS, ERS and PSERS pension plans' fiduciary net position were projected to be available to make all projected future benefit payments of current plan members. Therefore, the long-term expected rate of return on pension plan investments was applied to all periods of projected benefit payments to determine the total pension liability.

Sensitivity of the School District's Proportionate Share of the Net Pension Liability to Changes in the Discount Rate: The following presents the School District's proportionate share of the net pension liability calculated using the discount rate of 7.25% and 7.00%, as well as what the School District's proportionate share of the net pension liability would be if it were calculated using a discount rate that is 1-percentage-point lower (6.25% and 6.00%) or 1-percentage-point higher (8.25% and 8.00%) than the current rate:

Teachers Retirement System:	_	1% Decrease (6.25%)	· •	Current Discount Rate (7.25%)	_	1% Increase (8.25%)
School District's proportionate share of the net pension liability	\$	101,312,317.00	\$	37,610,349.00	\$	(14,598,017.00)
Employees' Retirement System:	_	1% Decrease (6.00%)	. <u>-</u>	Current Discount Rate (7.00%)	_	1% Increase (8.00%)
School District's proportionate share of the net pension liability	\$	312,363.00	\$	170,459.00	\$	50,448.00

Pension Plan Fiduciary Net Position: Detailed information about the pension plan's fiduciary net position is available in the separately issued TRS, ERS and PSERS financial report which is publicly available at www.trsga.com/publications and www.trsga.com/publications</

Defined Contribution Plan

On April 1, 2022, the School District began employer matching 403(b) and 457(b) annuity plans for the group of employees covered under the Public School Employees Retirement System (PSERS), Teachers Retirement System (TRS), and Employees' Retirement System (ERS).

The School District selected AIG Retirement Services (VALIC) as the provider of this plan. For each employee covered under this plan, the Board began contributing to the plan an amount equal up to 6% of the employee's base pay depending on how much the employee chose to contribute. Employer contribution amount is exact amount of employee's contribution amount.

The employee becomes vested in each plan immediately.

Funds accumulated in this employer matching plan are only available to the employee upon retirement (Age 62 for 403(b) plan and age $59 \frac{1}{2}$ for 457(b) plan). Both plans have a hardship withdrawal clause that allow early withdrawals under hardship.

Employer contributions for the current fiscal year is as follows:

	_	Employer (Cont	ributions
Fiscal Year		403(b) Plan		457(b) Plan
2022	\$	116,124.45	\$	557,309.18

NOTE 14: TAX ABATEMENTS

Colquitt County enters into property tax abatement agreements with local businesses for the purpose of attracting or retaining businesses within their jurisdictions. The abatements may be granted to any business located within or promising to relocate to Colquitt County.

For the fiscal year ended June 30, 2022, Colquitt County abated property taxes due to the School District that were levied on September 16, 2021 and due on December 10, 2021 totaling \$40,705.00. The following is the individual tax abatement agreement:

• A property tax abatement to a manufacturing facility upgrading its facility and equipment and increasing employment. The Moultrie-Colquitt County Development Authority provides a payment in lieu of the taxes of \$40,705.00.

NOTE 15: SUBSEQUENT EVENTS

In the subsequent fiscal year, voters approved a new SPLOST referendum. This also authorized the School District to issue general obligation bonds in the amount of \$31,500,000.00. The proceeds from these bonds will be used for capital outlay projects. The School District has not issued any of these bonds as of the report date.



COLQUITT COUNTY BOARD OF EDUCATION REQUIRED SUPPLEMENTARY INFORMATION SCHEDULE OF PROPORTIONATE SHARE OF THE NET PENSION LIABILITY TEACHERS RETIREMENT SYSTEM OF GEORGIA

For the Year Ended June 30	School District's proportion of the Net Pension Liability (NPL)	School District's oportionate share of the NPL	prop of the	te of Georgia's portionate share e NPL associated ith the School District		Total	chool District's overed payroll	School District's proportionate share of the NPL as a percentage of its covered payroll	Plan fiduciary net position as a percentage of the total pension liability	
2022	0.425248%	\$ 37,610,349.00	\$	87,913.00	\$	37,698,262.00	\$ 55,521,098.63	67.74%	92.03%	
2021	0.418876%	\$ 101,468,162.00	\$	242,724.00	\$	101,710,886.00	\$ 54,378,306.12	186.60%	77.01%	
2020	0.419159%	\$ 90,130,519.00	\$	225,993.00	\$	90,356,512.00	\$ 51,294,838.32	175.71%	78.56%	
2019	0.429208%	\$ 79,670,198.00	\$	229,985.00	\$	79,900,183.00	\$ 51,281,101.33	155.36%	80.27%	
2018	0.438149%	\$ 81,431,341.00	\$	393,637.00	\$	81,824,978.00	\$ 50,552,909.50	161.08%	79.33%	
2017	0.443946%	\$ 91,591,010.00	\$	595,001.00	\$	92,186,011.00	\$ 49,014,689.96	186.86%	76.06%	
2016	0.445592%	\$ 67,836,957.00	\$	443,780.00	\$	68,280,737.00	\$ 47,348,508.94	143.27%	81.44%	
2015	0.453860%	\$ 57,339,225.00	\$	371,304.00	\$	57,710,529.00	\$ 46,526,984.74	123.24%	84.03%	

COLQUITT COUNTY BOARD OF EDUCATION REQUIRED SUPPLEMENTARY INFORMATION SCHEDULE OF CONTRIBUTIONS TEACHERS RETIREMENT SYSTEM OF GEORGIA

For the Year Ended June 30	Con	tractually required contribution	utions in relation to the ntractually required contribution	tion deficiency excess)	Schoo	ol District's covered payroll	Contribution as a percentage of covered payroll	
2022	\$	11,202,626.37	\$ 11,202,626.37	\$ -	\$	56,675,733.44	19.77%	
2021	\$	10,557,660.92	\$ 10,557,660.92	\$ -	\$	55,521,098.63	19.02%	
2020	\$	11,467,542.83	\$ 11,467,542.83	\$ -	\$	54,378,306.12	21.09%	
2019	\$	10,692,221.04	\$ 10,692,221.04	\$ -	\$	51,294,838.32	20.84%	
2018	\$	8,588,916.35	\$ 8,588,916.35	\$ -	\$	51,281,101.33	16.75%	
2017	\$	7,180,894.47	\$ 7,180,894.47	\$ -	\$	50,552,909.50	14.20%	
2016	\$	6,949,257.09	\$ 6,949,257.09	\$ -	\$	49,014,689.96	14.18%	
2015	\$	6,185,800.44	\$ 6,185,800.44	\$ -	\$	47,348,508.94	13.06%	

COLQUITT COUNTY BOARD OF EDUCATION REQUIRED SUPPLEMENTARY INFORMATION SCHEDULE OF PROPORTIONATE SHARE OF THE NET PENSION LIABILITY EMPLOYEES' RETIREMENT SYSTEM OF GEORGIA

For the Year Ended June 30	School District's proportion of the Net Pension Liability (NPL)	School District's ortionate share of the NPL	Scho	ol District's covered payroll	School District's proportionate share of the NPL as a percentage of covered payroll	Plan fiduciary net position as a percentage of total pension liability
2022	0.007288%	\$ 170,459.00	\$	180,216.40	94.59%	87.62%
2021	0.006821%	\$ 287,502.00	\$	171,978.61	167.17%	76.21%
2020	0.005480%	\$ 226,134.00	\$	138,134.79	163.71%	76.74%
2019	0.005145%	\$ 211,513.00	\$	133,516.63	158.42%	76.68%
2018	0.005126%	\$ 208,184.00	\$	128,699.08	161.76%	76.33%
2017	0.005040%	\$ 238,413.00	\$	117,173.73	203.47%	72.34%
2016	0.004142%	\$ 167,809.00	\$	94,706.45	177.19%	76.20%
2015	0.004292%	\$ 160,977.00	\$	90,640.99	177.60%	77.99%

COLQUITT COUNTY BOARD OF EDUCATION REQUIRED SUPPLEMENTARY INFORMATION SCHEDULE OF CONTRIBUTIONS EMPLOYEES' RETIREMENT SYSTEM OF GEORGIA

For the Year Ended June 30	Contractually required contribution		, ,				Scho	ool District's covered payroll	Contribution as a percentage of covered payroll
2022	\$	36,519.58	\$	36,519.58	\$	148,261.10	\$	148,261.10	24.63%
2021	\$	44,441.34	\$	44,441.34	\$	180,216.40	\$	180,216.40	24.66%
2020	\$	42,410.02	\$	42,410.02	\$	171,978.61	\$	171,978.61	24.66%
2019	\$	34,229.84	\$	34,229.84	\$	138,134.79	\$	138,134.79	24.78%
2018	\$	33,125.49	\$	33,125.49	\$	133,516.63	\$	133,516.63	24.81%
2017	\$	31,930.15	\$	31,930.15	\$	128,699.08	\$	128,699.08	24.81%
2016	\$	28,966.11	\$	28,966.11	\$	117,173.73	\$	117,173.73	24.72%
2015	\$	20,797.45	\$	20,797.45	\$	94,706.45	\$	94,706.45	21.96%
2014	\$	16,732.24	\$	16,732.24	\$	90,640.99	\$	90,640.99	18.46%
2013	\$	12,090.60	\$	12,090.60	\$	81,145.00	\$	81,145.00	14.90%

COLQUITT COUNTY BOARD OF EDUCATION REQUIRED SUPPLEMENTARY INFORMATION SCHEDULE OF PROPORTIONATE SHARE OF THE NET PENSION LIABILITY PUBLIC SCHOOL EMPLOYEES RETIREMENT SYSTEM OF GEORGIA

For the Year Ended June 30	School District's proportion of the Net Pension Liability (NPL)	School District's opportionate share of the NPL	prop the	ate of Georgia's ortionate share of e NPL associated with the School District	Total	chool District's overed payroll	School District's proportionate share of the NPL as a percentage of its covered payroll	Plan fiduciary net position as a percentage of the total pension liability
2022	0.00%	\$ -	\$	139,878.00	\$ 139,878.00	\$ 2,354,211.42	N/A	98.00%
2021	0.00%	\$ -	\$	1,031,340.00	\$ 1,031,340.00	\$ 2,612,477.88	N/A	84.45%
2020	0.00%	\$ -	\$	1,059,384.00	\$ 1,059,384.00	\$ 2,717,212.53	N/A	85.02%
2019	0.00%	\$ -	\$	1,044,380.00	\$ 1,044,380.00	\$ 2,736,395.62	N/A	85.26%
2018	0.00%	\$ -	\$	972,061.00	\$ 972,061.00	\$ 2,933,663.28	N/A	85.69%
2017	0.00%	\$ -	\$	1,297,657.00	\$ 1,297,657.00	\$ 2,824,920.10	N/A	81.00%
2016	0.00%	\$ -	\$	859,980.00	\$ 859,980.00	\$ 2,813,263.43	N/A	87.00%
2015	0.00%	\$ -	\$	745,837.00	\$ 745,837.00	\$ 2,813,263.43	N/A	88.29%

COLQUITT COUNTY BOARD OF EDUCATION REQUIRED SUPPLEMENTARY INFORMATION SCHEDULE OF PROPORTIONATE SHARE OF THE NET OPEB LIABILITY SCHOOL OPEB FUND

For the Year Ended June 30	School District's proportion of the Net OPEB Liability (NOL)	-	chool District's portionate share of the NOL	propo o assoc	e of Georgia's ortionate share of the NOL ciated with the shool District	_	Total		chool District's vered-employee payroll	School District's proportionate share of the NOL as a percentage of its covered-employee payroll	Plan fiduciary net position as a percentage of the total OPEB liability
2022	0.602008%	\$	65,202,447.00	\$	-	\$	65,202,447.00	\$	39,126,515.45	166.65%	6.14%
2021	0.599877%	\$	88,107,961.00	\$	-	\$	88,107,961.00	\$	38,992,259.04	225.96%	3.99%
2020	0.625626%	\$	76,777,733.00	\$	-	\$	76,777,733.00	\$	44,452,112.46	172.72%	4.63%
2019	0.634764%	\$	80,676,557.00	\$	-	\$	80,676,557.00	\$	42,970,245.58	187.75%	2.93%
2018	0.628022%	\$	88,236,838.00	\$	-	\$	88,236,838.00	\$	41,498,107.46	212.63%	1.61%

COLQUITT COUNTY BOARD OF EDUCATION REQUIRED SUPPLEMENTARY INFORMATION SCHEDULE OF CONTRIBUTIONS SCHOOL OPEB FUND

For the Year Ended June 30	ractually required contribution	, ,			Contribution deficiency (excess)		chool District's vered-employee payroll	Contribution as a percentage of covered- employee payroll	
2022	\$ 2,095,980.00	\$	2,095,980.00	\$	-	\$	46,633,873.05	4.49%	
2021	\$ 2,239,369.00	\$	2,239,369.00	\$	-	\$	39,126,515.45	5.72%	
2020	\$ 2,028,645.00	\$	2,028,645.00	\$	-	\$	38,992,259.04	5.20%	
2019	\$ 3,369,430.00	\$	3,369,430.00	\$	-	\$	44,452,112.46	7.58%	
2018	\$ 3,289,921.00	\$	3,289,921.00	\$	-	\$	42,970,245.58	7.66%	

COLQUITT COUNTY BOARD OF EDUCATION NOTES TO THE REQUIRED SUPPLEMENTARY INFORMATION FOR THE YEAR ENDED JUNE 30, 2022

Teachers Retirement System

Change of benefit terms: There have been no changes in benefit terms.

Changes of assumptions: On November 18, 2015, the Board adopted recommended changes to the economic and demographic assumptions utilized by the System. Primary among the changes were the updates to rates of mortality, retirement, disability, withdrawal and salary increases. The expectation of retired life mortality was changed to RP-2000 White Collar Mortality Table with future mortality improvement projected to 2025 with the Society of Actuaries' projection scale BB (set forward one year for males).

On May 15, 2019, the Board adopted recommended changes from the smoothed valuation interest rate methodology that has been in effect since June 30, 2009, to a constant interest rate method. In conjunction with the methodology, the long-term assumed rate of return in assets (discount rate) has been changed from 7.50% to 7.25%, and the assumed annual rate of inflation has been reduced from 2.75% to 2.50%.

In 2019 and later, the expectation of retired life mortality was changed to the Pub-2010 Teacher Headcount Weighted Below Median Healthy Retiree mortality table from the RP-2000 Mortality Tables. In 2019, rates of withdrawal, retirement, disability and mortality were adjusted to more closely reflect actual experience.

Employees' Retirement System

Changes of benefit terms: A new benefit tier was added for members joining the System on and after July 1, 2009. A one-time 3% payment was granted to certain retirees and beneficiaries effective July 2016, and a one-time 3% payment was granted to certain retirees and beneficiaries effective July 2017. Two one-time 2% payments were granted to certain retirees and beneficiaries effective July 2018 and January 2019. Two one-time 3% payments were granted to certain retirees and beneficiaries effective July 2019 and January 2020.

Changes of assumptions: On December 17, 2015, the Board adopted recommended changes to the economic and demographic assumptions utilized by the System. Primary among the changes were the updates to rates of mortality, retirement, withdrawal and salary increases. The expectation of retired life mortality was changed to the RP-2000 Combined Mortality Table projected to 2025 with projection scale BB (set forward 2 years for both males and females).

A new funding policy was initially adopted the Board on March 15, 2018, and most recently amended on June 18, 2020. Because of this new funding policy, the assumed investment rate of return was reduced from 7.50% to 7.40% for the June 30, 2017 actuarial valuation and further reduced from 7.40% to 7.30% for the June 30, 2018 actuarial valuation.

On December 17, 2020, the Board adopted recommended changes to the economic and demographic assumptions utilized by the System based on the experience study prepared for the five-year period ending June 30, 2019. Primary among the changes were the updates to rate of mortality, retirement, withdrawal, and salary increases. This also included a change to the long-term assumed investment rate of return of 7.00%. These assumption changes are reflected in the calculation of the June 30, 2021 Total Pension

Public School Employees Retirement System

Changes of benefit terms: There have been no changes in benefit terms.

Changes of assumptions: On December 17, 2015, the Board adopted recommended changes to the economic and demographic assumptions utilized by the System. Primary among the changes were the updates to rates of mortality, retirement and withdrawal. The expectation of retired life mortality was changed to the RP-2000 Blue Collar Mortality Table projected to 2025 with projection scale BB (set forward 3 years for males and 2 years for females).

A new funding policy was initially adopted by the Board on March 15, 2018, and most recently amended on December 17, 2020. Because of this new funding policy, the assumed investment rate of return was reduced from 7.50% to 7.40% for the June 30, 2017 actuarial valuation and further reduced from 7.40% to 7.30% for the June 30, 2018 actuarial valuation.

On December 17, 2020, the Board adopted recommended changes to the economic and demographic assumption utilized by the System based on the experience study prepared for the five-year period ending June 30, 2019. Primary among the changes were the updates to rates or mortality, retirement, disability, and withdrawal. This also included a change to the long-term assumed investment rate of return to 7.00%. These assumption changes are reflected in the calculation of the June 30, 2021 Total Pension Liability.

School OPEB Fund

Changes of benefit terms: There have been no changes in benefit terms.

${\it Changes in assumptions:}$

June 30, 2020 valuation: Decremental assumptions were changed to reflect the Employees Retirement Systems experience study. Approximately 0.10% of employees are members of the Employees Retirement System.

June 30, 2019 valuation: Decremental assumptions were changed to reflect the Teachers Retirement Systems experience study.

June 30, 2018 valuation: The inflation assumption was lowered from 2.75% to 2.50%.

June 30, 2017 valuation: The participation assumption, tobacco use assumption and morbidity factors were revised.

June 30, 2015 valuation: Decremental and underlying inflation assumptions were changed to reflect to Retirement Systems' experience studies.

June 30, 2012 valuation: A data audit was performed and data collection procedures and assumptions were changed.

The discount rate was updated from 3.07% as of June 30, 2016 to 3.58% as of June 30, 2017, to 3.87% as of June 30, 2018, back to 3.58% of June 30, 2019, and to 2.22% as of June 30, 2020.

COLQUITT COUNTY BOARD OF EDUCATION GENERAL FUND

SCHEDULE OF REVENUES, EXPENDITURES, AND CHANGES IN FUND BALANCES BUDGET AND ACTUAL YEAR ENDED JUNE 30, 2022

		NONAPPROPRIATE	D BUDGETS	ACTUAL	VARIANCE
		ORIGINAL (1)	FINAL (1)	AMOUNTS	OVER/UNDER
REVENUES					
Property Taxes	\$	11,535,000.00 \$	11,535,000.00 \$	12,335,804.45 \$	800,804.45
Sales Taxes		6,415,000.00	6,415,000.00	7,739,127.15	1,324,127.15
State Funds		74,992,423.66	75,783,233.10	82,165,176.93	6,381,943.83
Federal Funds		46,722,459.83	59,291,129.83	36,232,480.56	(23,058,649.27)
Charges for Services		151,500.00	151,500.00	599,915.14	448,415.14
Investment Earnings		50,000.00	50,000.00	48,642.85	(1,357.15)
Miscellaneous		429,300.00	570,796.70	3,517,976.29	2,947,179.59
Total Revenues		140,295,683.49	153,796,659.63	142,639,123.37	(11,157,536.26)
<u>EXPENDITURES</u>					
Current					
Instruction		87,350,302.13	94,163,243.34	80,441,083.43	13,722,159.91
Support Services					
Pupil Services		6,881,390.75	8,146,984.75	6,805,683.58	1,341,301.17
Improvement of Instructional Services		6,089,800.00	9,133,535.00	5,838,032.73	3,295,502.27
Educational Media Services		1,538,935.00	1,625,570.15	1,776,324.93	(150,754.78)
General Administration		1,233,512.08	1,305,227.08	1,092,923.10	212,303.98
School Administration		5,722,271.00	5,843,857.71	6,177,383.71	(333,526.00)
Business Administration		1,844,784.00	1,879,276.00	1,665,758.45	213,517.55
Maintenance and Operation of Plant		12,528,006.00	12,855,259.07	10,235,076.47	2,620,182.60
Student Transportation Services		5,120,360.10	5,692,847.10	5,624,412.16	68,434.94
Central Support Services		262,628.00	272,772.00	540,069.89	(267,297.89)
Other Support Services		34,956.72	65,084.72	115,849.49	(50,764.77)
Enterprise Operations		-	-	520,562.07	(520,562.07)
Food Services Operation		6,611,058.37	6,867,910.37	6,950,518.19	(82,607.82)
Debt Service		-	-	228,414.05	(228,414.05)
Total Expenditures		135,218,004.15	147,851,567.29	128,012,092.25	19,839,475.04
Excess of Revenues over (under) Expenditures		5,077,679.34	5,945,092.34	14,627,031.12	8,681,938.78
OTHER FINANCING SOURCES(USES)					
Operating Transfers from Other Funds		145,502.79	746,105.74	-	(746,105.74)
Other Sources		141,325.00	101,325.00	-	(101,325.00)
Operating Transfers to Other Funds		(1,256,682.96)	(1,857,285.91)	(1,230,756.06)	626,529.85
Total Other Financing Sources (Uses)		(969,855.17)	(1,009,855.17)	(1,230,756.06)	(220,900.89)
Net Change in Fund Balances		4,107,824.17	4,935,237.17	13,396,275.06	8,461,037.89
Fund Balances - Beginning	_	17,168,094.22	17,168,094.22	17,114,149.78	(53,944.44)
Fund Balances - Ending	\$	21,275,918.39 \$	22,103,331.39 \$	30,510,424.84 \$	8,407,093.45

Notes to the Schedule of Revenues, Expenditures and Changes in Fund Balances Budget and Actual

The actual revenues and expenditures of the various principal accounts are \$2,049,977.87 and \$1,948,122.82, respectively.

The accompanying schedule of revenues, expenditures and changes in fund balances budget and actual is presented on the modified accrual basis of accounting which is the basis of accounting used in the presentation of the fund financial statements.

⁽¹⁾ Original and Final Budget amounts do not include the budgeted revenues or expenditures of the various principal accounts.

COLQUITT COUNTY BOARD OF EDUCATION SCHEDULE OF EXPENDITURES OF FEDERAL AWARDS YEAR ENDED JUNE 30, 2022

	ASSISTANCE	PASS- THROUGH ENTITY	
FUNDING AGENCY	LISTING	ID	EXPENDITURES
PROGRAM/GRANT	NUMBER	NUMBER	IN PERIOD
Agriculture, U. S. Department of			
Child Nutrition Cluster			
Pass-Through From Georgia Department of Education			
Food Services			
School Breakfast Program	10.553	225GA324N1199 \$	1,511,762.49
National School Lunch Program	10.555	225GA324N1199	4,087,619.52
COVID-19 - National School Lunch Program	10.555	225GA324N1099	700,409.57
Total U.S. Department of Agriculture		•	6,299,791.58
		•	
Education, U. S. Department of			
Education Stabilization Fund			
Pass-Through From Georgia Department of Education			
COVID-19 - Elementary and Secondary School Emergency Relief Fund	84.425D	S425D200012	10,574,014.25
COVID-19 - American Rescue Plan Elementary and Secondary School			
Emergency Relief Fund	84.425U	S425U210012	9,179,410.70
COVID-19 - American Rescue Plan Elementary and Secondary School			
Emergency Relief Fund - Homeless Children and Youth	84.425W	S425W210011	22,560.17
Total Education Stabilization Fund			19,775,985.12
Special Education Cluster			
Pass-Through From Georgia Department of Education			
Special Education			
Grants to States	84.027A	H027A200073	602,729.00
Grants to States	84.027A	H027A210073	947,702.68
COVID-19 - American Rescue Plan - Grants to States	84.027X	H027X210073	457,287.00
Preschool Grants	84.173A	H173A200081	41,139.00
Preschool Grants	84.173A	H173A210081	28,722.87
COVID-19 - American Rescue Plan - Preschool	84.173X	H173X210081	29,518.00
Total Special Education Cluster		•	2,107,098.55
			_
Other Programs Pass-Through From Georgia Department of Education			
Career and Technical Education - Basic Grants to States	84.048A	V048A210010	131,875.09
Comprehensive Literacy Development	84.371C	S371C190016-19A	68,741.72
Education for Homeless Children and Youth	84.196A	S196A210011	49,687.82
English Language Acquisition State Grants	84.365A	S365A200010	47,600.00
English Language Acquisition State Grants	84.365A	S365A210010	192,070.15
Migrant Education - State Grant Program	84.011A	S011A200011	362,098.00
Migrant Education - State Grant Program	84.011A	S011A21001	697,676.69
Rural and Low-Income School Program	84.358B	S358B200010	58,634.00
Rural and Low-Income School Program	84.358B	S358B210010	160,884.01
Supporting Effective Instruction State Grants	84.367A	S367A200001	93,992.00
Supporting Effective Instruction State Grants	84.367A	S367A210001	174,817.51
Title I Grants to Local Educational Agencies	84.010A	S010A200010	587,227.00
Title I Grants to Local Educational Agencies	84.010A	S010A210010-21A	3,879,361.26
Total Other Programs	J 11020/		6,504,665.25
Total U. S. Department of Education		•	28,387,748.92
. Stat. S. S. Separtificité of Education			20,307,740.32

COLQUITT COUNTY BOARD OF EDUCATION SCHEDULE OF EXPENDITURES OF FEDERAL AWARDS YEAR ENDED JUNE 30, 2022

FUNDING AGENCY PROGRAM/GRANT	ASSISTANCE LISTING NUMBER	PASS- THROUGH ENTITY ID NUMBER	EXPENDITURES IN PERIOD
Health and Human Services, U. S. Department of			
Pass-Through From Bright From the Start			
Georgia Department of Early Care and Learning			
COVID-19 - Child Care and Development Block Grant	93.575	2110GACSC6	104,493.50
Other Programs Pass-Through From Georgia Department of Education Substance Abuse and Mental Health Services Projects of Regional and National Significance	93.243	1H79SM061877	64,236.47
Defense, U. S. Department of Direct			
Department of the Marines			
R.O.T.C. Program	12. UNKNOWN		93,596.87
Total Expenditures of Federal Awards		Ş	34,949,867.34

Notes to the Schedule of Expenditures of Federal Awards

Note 1. Basis of Presentation

The accompanying schedule of expenditures of federal awards (the "Schedule") includes the federal award activity of the Colquitt County Board of Education (the "Board") under programs of the federal government for the year ended June 30, 2022. The information in this Schedule is presented in accordance with the requirements of Title 2 U.S. Code of Federal Regulations Part 200, Uniform Administrative Requirements, Cost Principles, and Audit Requirements for Federal Awards (Uniform Guidance). Because the Schedule presents only a selected portion of the operations of the Board, it is not intended to and does not present the financial position or changes in net position of the Board.

Note 2. Summary of Significant Accounting Policies

Expenditures reported on the Schedule are reported on the modified accrual basis of accounting. Such expenditures are recognized following the cost principles contained in the Uniform Guidance, wherein certain types of expenditures are not allowable or are limited as to reimbursement.

Note 3. Indirect Cost Rate

The Board has elected not to use the 10-percent de minimis indirect cost rate as allowed under the Uniform Guidance.

Note 4: Elementary and Secondary School Emergency Relief Fund Activity

For the year ended June 30, 2022, the amount reflected on the Schedule for the Elementary and Secondary School Emergency Relief Fund / American Rescue Plan Elementary and Secondary School Emergency Relief Fund (ALN 84.425D/U) includes \$231,381.12 of approved eligible expenditures that were incurred in a prior fiscal year.

GOVERNMENTAL FUND

COLQUITT COUNTY BOARD OF EDUCATION SCHEDULE OF STATE REVENUE YEAR ENDED JUNE 30, 2022

	GENERAL
CY/FUNDING	FUND
GRANTS	
Bright From the Start:	
Georgia Department of Early Care and Learning	
Pre-Kindergarten Program	\$ 2,440,495.1
Education, Georgia Department of	
Quality Basic Education	
Direct Instructional Cost	
Kindergarten Program	2,562,976.0
Kindergarten Program - Early Intervention Program	1,158,253.0
Primary Grades (1-3) Program	4,464,091.0
Primary Grades - Early Intervention (1-3) Program	5,038,856.0
Upper Elementary Grades (4-5) Program	1,892,972.0
Upper Elementary Grades - Early Intervention (4-5) Program	3,934,099.0
Middle School (6-8) Program	6,463,133.0
High School General Education (9-12) Program	4,402,064.0
Vocational Laboratory (9-12) Program	2,395,006.0
Students with Disabilities	9,316,336.0
Gifted Student - Category VI	3,602,927.0
Remedial Education Program	1,352,393.0
Alternative Education Program	435,251.
English Speakers of Other Languages (ESOL)	2,862,503.
Media Center Program	1,182,496.
20 Days Additional Instruction	338,776.
Staff and Professional Development	218,838.
Principal Staff and Professional Development	3,998.
Indirect Cost	3,336.0
	1 442 450
Central Administration	1,442,459.1
School Administration	2,430,882.
Facility Maintenance and Operations	2,404,289.
Amended Formula Adjustment	354,226.
Charter System Adjustment	940,478.
Categorical Grants	
Pupil Transportation	1,002,000
Regular	1,062,669.
Nursing Services	185,978.
Education Equalization Funding Grant	15,635,072.
One-Time Supplement	2,069,680.
Other State Programs	
Food Services	359,461.
Hygiene Products	5,973.
Math and Science Supplements	51,379.
Preschool Disability Services	112,806.
Teachers Retirement	24,285.
Vocational Education	822,826.
Office of the State Treasurer	
Public School Employees Retirement	197,250.0
	\$ 82,165,176.



COLQUITT COUNTY BOARD OF EDUCATION SCHEDULE OF APPROVED LOCAL OPTION SALES TAX PROJECTS YEAR ENDED JUNE 30, 2022

PROJECT SPLOST V Projects	_	ORIGINAL ESTIMATED COST (1)	_	CURRENT ESTIMATED COSTS (2)	ESTIMATED COMPLETION DATE
(1) The acquiring, constructing, repairing, improving, renovating, adding to, extending, upgrading, furnishing and equipping school buildings and support facilities in the Colquitt County School District useful or desirable in connection therewith, including acquiring any necessary property therefore, both real and personal, specifically including, but not limited to, the following:	\$	11,228,300.00	\$	1,524,540.62	1/31/2024
(2) acquiring safety and security equipment, instructional and administrative materials and technology, textbooks and textbook related materials, including e-books, buses, vehicles, transportation equipment, and band and music equipment; and		1,680,500.00		1,345,916.57	1/31/2024
(3) paying previously incurred general obligation debt, or lease purchase or installment agreement payments; and/or Total	<u></u>	12,908,800.00	. <u>—</u>	2,870,457.19	1/31/2024

COLQUITT COUNTY BOARD OF EDUCATION SCHEDULE OF APPROVED LOCAL OPTION SALES TAX PROJECTS YEAR ENDED JUNE 30, 2022


PROJECT SPLOST V Projects	_	AMOUNT EXPENDED IN CURRENT YEAR (3) (4) (5)	AMOUNT EXPENDED IN PRIOR YEARS (3) (4) (6)	TOTAL COMPLETION COST	•	EXCESS PROCEEDS NOT EXPENDED
(1) The acquiring, constructing, repairing, improving, renovating, adding to, extending, upgrading, furnishing and equipping school buildings and support facilities in the Colquitt County School District useful or desirable in connection therewith, including acquiring any necessary property therefore, both real and personal, specifically including, but not limited to, the following:	\$	15,990.00	\$ 1,508,550.62	\$ -	\$	-
(2) acquiring safety and security equipment, instructional and administrative materials and technology, textbooks and textbook related materials, including e-books, buses, vehicles, transportation equipment, and band and music equipment; and		-	1,345,916.57	-		-
(3) paying previously incurred general obligation debt, or lease purchase or installment agreement payments; and/or	_				-	
Total	\$	15,990.00	\$ 2,854,467.19	\$ 	\$	-

- (1) The School District's original cost estimate as specified in the resolution calling for the imposition of the Local Option Sales Tax.
- (2) The School District's current estimate of total cost for the projects. Includes all cost from project inception to completion.
- (3) The voters of Colquitt County approved the imposition of a 1% sales tax to fund the above projects and retire associated debt.

 Amounts expended for these projects may include sales tax proceeds, state, local property taxes and/or other funds over the life of the projects.
- (4) In addition to the expenditures shown above, the School District has incurred interest to provide advance funding as follows:


Prior Years	\$ 2,932,639.82
Current Year	232,417.26
Total	\$ 3,165,057.08

- (5) During fiscal year ended June 30, 2022, \$4,510,000.00 was paid as debt service on bonds issued to advance fund the SPLOST projects. This amount is not included in the expenditures above.
- (6) SPLOST projects shown as previously completed had additional SPLOST funds available to be paid for other costs associated with the Colquitt County approved projects.



Section II

Compliance and Internal Control Reports





INDEPENDENT AUDITOR'S REPORT ON INTERNAL CONTROL OVER FINANCIAL REPORTING AND ON COMPLIANCE AND OTHER MATTERS BASED ON AN AUDIT OF FINANCIAL STATEMENTS PERFORMED IN ACCORDANCE WITH GOVERNMENT AUDITING STANDARDS

The Honorable Brian P. Kemp, Governor of Georgia
Members of the General Assembly of the State of Georgia
Members of the State Board of Education
and
Mr. Benjamin Wiggins, Superintendent and Members of the
Colquitt County Board of Education


We have audited the financial statements of the governmental activities, each major fund, and fiduciary activities of the Colquitt County Board of Education (School District) as of and for the year ended June 30, 2022, and the related notes to the financial statements, which collectively comprise the School District's basic financial statements, and have issued our report thereon dated July 27, 2023. We conducted our audit in accordance with the auditing standards generally accepted in the United States of America (GAAS) and the standards applicable to financial audits contained in *Government Auditing Standards* issued by the Comptroller General of the United States.

Report on Internal Control Over Financial Reporting

In planning and performing our audit of the financial statements, we considered the School District's internal control over financial reporting (internal control) as a basis for designing audit procedures that are appropriate in the circumstances for the purpose of expressing our opinions on the basic financial statements, but not for the purpose of expressing an opinion on the effectiveness of the School District's internal control. Accordingly, we do not express an opinion on the effectiveness of the School District's internal control.

A *deficiency in internal control* exists when the design or operation of a control does not allow management or employees, in the normal course of performing their assigned functions, to prevent, or detect and correct, misstatements on a timely basis. A *material weakness* is a deficiency, or a combination of deficiencies, in internal control, such that there is a reasonable possibility that a material misstatement of the School District's financial statements will not be prevented, or detected and corrected, on a timely basis. A *significant deficiency* is a deficiency, or a combination of deficiencies, in internal control that is less severe than a material weakness, yet important enough to merit attention by those charged with governance.

Our consideration of internal control was for the limited purpose described in the first paragraph of this section and was not designed to identify all deficiencies in internal control that might be material weaknesses or significant deficiencies. Given these limitations, during our audit we did not identify any deficiencies in internal control that we consider to be material weaknesses. However, material weaknesses or significant deficiencies may exist that were not identified.



Report on Compliance and Other Matters

As part of obtaining reasonable assurance about whether the School District's financial statements are free from material misstatement, we performed tests of its compliance with certain provisions of laws, regulations, contracts, and grant agreements, noncompliance with which could have a direct and material effect on the financial statements. However, providing an opinion on compliance with those provisions was not an objective of our audit, and accordingly, we do not express such an opinion. The results of our tests disclosed no instances of noncompliance or other matters that are required to be reported under *Government Auditing Standards*.

Purpose of this Report


The purpose of this report is solely to describe the scope of our testing of internal control and compliance and the results of that testing, and not to provide an opinion on the effectiveness of the School District's internal control or on compliance. This report is an integral part of an audit performed in accordance with *Government Auditing Standards* in considering the School District's internal control and compliance. Accordingly, this communication is not suitable for any other purpose.

Respectfully submitted,

Gregos Liff

Greg S. Griffin State Auditor

July 27, 2023





INDEPENDENT AUDITOR'S REPORT ON COMPLIANCE FOR EACH MAJOR FEDERAL PROGRAM AND ON INTERNAL CONTROL OVER COMPLIANCE REQUIRED BY THE UNIFORM GUIDANCE

The Honorable Brian P. Kemp, Governor of Georgia
Members of the General Assembly of the State of Georgia
Members of the State Board of Education
and
Mr. Benjamin Wiggins, Superintendent and Members of the
Colquitt County Board of Education

Report on Compliance for Each Major Federal Program

Opinion on Each Major Federal Program


We have audited the Colquitt County Board of Education's (School District) compliance with the types of compliance requirements identified as subject to audit in the *OMB Compliance Supplement* that could have a direct and material effect on each of the School District's major federal programs for the year ended June 30, 2022. The School District's major federal programs are identified in the *Summary of Auditor's Results* section of the accompanying *Schedule of Findings and Questioned Costs*.

In our opinion, the School District complied, in all material respects, with the compliance requirements referred to above that could have a direct and material effect on each of its major federal programs for the year ended June 30, 2022.

Basis for Opinion on Each Major Federal Program

We conducted our audit of compliance in accordance with auditing standards generally accepted in the United States of America (GAAS); the standards applicable to financial audits contained in *Government Auditing Standards* issued by the Comptroller General of the United States; and the audit requirements of Title 2 U.S. Code of Federal Regulations Part 200, Uniform Administrative Requirements, Cost Principles, and Audit Requirements for Federal Awards (Uniform Guidance). Our responsibilities under those standards and the Uniform Guidance are further described in the Auditor's Responsibilities for the Audit of Compliance section of our report.

We are required to be independent of the School District and to meet our other ethical responsibilities, in accordance with relevant ethical requirements relating to our audit. We believe that the audit evidence we have obtained is sufficient and appropriate to provide a basis for our opinion on compliance for each major federal program. Our audit does not provide a legal determination of the School District's compliance with the compliance requirements referred to above.



Responsibilities of Management for Compliance

Management is responsible for compliance with the requirements referred to above and for the design, implementation, and maintenance of effective internal control over compliance with the requirements of laws, statutes, regulations, rules and provisions of contracts or grant agreements applicable to the School District's federal programs.

Auditor's Responsibilities for the Audit of Compliance

Our objectives are to obtain reasonable assurance about whether material noncompliance with the compliance requirements referred to above occurred, whether due to fraud or error, and express an opinion on the School District's compliance based on our audit. Reasonable assurance is a high level of assurance but is not absolute assurance and therefore is not a guarantee that an audit conducted in accordance with GAAS, *Government Auditing Standards*, and the Uniform Guidance will always detect material noncompliance when it exists. The risk of not detecting material noncompliance resulting from fraud is higher than for that resulting from error, as fraud may involve collusion, forgery, intentional omissions, misrepresentations, or the override of internal control. Noncompliance with the compliance requirements referred to above is considered material, if there is a substantial likelihood that, individually or in the aggregate, it would influence the judgment made by a reasonable user of the report on compliance about the School District's compliance with the requirements of each major federal program as a whole.


In performing an audit in accordance with GAAS, *Government Auditing Standards*, and the Uniform Guidance, we:

- Exercise professional judgment and maintain professional skepticism throughout the audit.
- Identify and assess the risks of material noncompliance, whether due to fraud or error, and design
 and perform audit procedures responsive to those risks. Such procedures include examining, on a
 test basis, evidence regarding the School District's compliance with the compliance requirements
 referred to above and performing such other procedures as we considered necessary in the
 circumstances.
- Obtain an understanding of the School District's internal control over compliance relevant to the
 audit in order to design audit procedures that are appropriate in the circumstances and to test and
 report on internal control over compliance in accordance with the Uniform Guidance, but not for the
 purpose of expressing an opinion on the effectiveness of the School District's internal control over
 compliance. Accordingly, no such opinion is expressed.

We are required to communicate with those charged with governance regarding, among other matters, the planned scope and timing of the audit and any significant deficiencies and material weaknesses in internal control over compliance that we identified during the audit.

Other Matters

The results of our auditing procedures disclosed an instance of noncompliance, which is required to be reported in accordance with the Uniform Guidance and which is described in the accompanying *Schedule of Findings and Questioned Costs* in finding FA 2022-001. Our opinion on each major federal program is not modified with respect to this matter.



Government Auditing Standards requires the auditor to perform limited procedures on the School District's response to the noncompliance finding identified in our compliance audit and described in the accompanying Schedule of Findings and Questioned Costs. The School District's response was not subjected to the other auditing procedures applied in the audit of compliance and, accordingly, we express no opinion on the response.


Report on Internal Control over Compliance

Our consideration of internal control over compliance was for the limited purpose described in the Auditor's Responsibilities for the Audit of Compliance section above and was not designed to identify all deficiencies in internal control over compliance that might be material weaknesses or significant deficiencies in internal control over compliance and therefore, material weaknesses or significant deficiencies may exist that were not identified. However, as discussed below, we did identify a certain deficiency in internal control over compliance that we consider to be a significant deficiency.

A deficiency in internal control over compliance exists when the design or operation of a control over compliance does not allow management or employees, in the normal course of performing their assigned functions, to prevent, or detect and correct, noncompliance with a type of compliance requirement of a federal program on a timely basis. A material weakness in internal control over compliance is a deficiency, or a combination of deficiencies, in internal control over compliance, such that there is a reasonable possibility that material noncompliance with a type of compliance requirement of a federal program will not be prevented, or detected and corrected, on a timely basis. A significant deficiency in internal control over compliance is a deficiency, or a combination of deficiencies, in internal control over compliance with a type of compliance requirement of a federal program that is less severe than a material weakness in internal control over compliance, yet important enough to merit attention by those charged with governance. We consider the deficiency in internal control over compliance described in the accompanying Schedule of Findings and Questioned Costs in finding FA 2022-001 to be a significant deficiency.

Our audit was not designed for the purpose of expressing an opinion on the effectiveness of internal control over compliance. Accordingly, no such opinion is expressed.

Government Auditing Standards requires the auditor to perform limited procedures on the School District's response to the internal control over compliance finding identified in our audit and described in the accompanying Schedule of Findings and Questioned Costs. The School District's response was not subjected to the other auditing procedures applied in the audit of compliance and, accordingly, we express no opinion on the response.




The purpose of this report on internal control over compliance is solely to describe the scope of our testing of internal control over compliance and the results of that testing based on the requirements of the Uniform Guidance. Accordingly, this report is not suitable for any other purpose.

Respectfully submitted,


Lugy Life

Greg S. Griffin State Auditor

July 27, 2023



Section III Auditee's Response to Prior Year Findings and Questioned Costs




COLQUITT COUNTY BOARD OF EDUCATION AUDITEE'S RESPONSE SUMMARY SCHEDULE OF PRIOR AUDIT FINDINGS YEAR ENDED JUNE 30, 2022

PRIOR YEAR FINANCIAL STATEMENT FINDINGS

No matters were reported.


PRIOR YEAR FEDERAL AWARD FINDINGS AND QUESTIONED COSTS

No matters were reported.



Section IV

Findings and Questioned Costs



SUMMARY OF AUDITOR'S RESULTS

Financial Statements

Type of auditor's report issued:

Governmental Activities, Each Major Fund, and Fiduciary Activities

Unmodified

Internal control over financial reporting:

• Material weakness(es) identified? • Significant deficiency(ies) identified?

None Reported

Noncompliance material to financial statements noted:

No

No

Federal Awards

Internal control over major programs:

• Material weakness(es) identified? Significant deficiency identified?

No

Yes

Type of auditor's report issued on compliance for major programs:

All major programs

Unmodified

Any audit findings disclosed that are required to be reported in accordance with 2 CFR 200.516(a)?

Yes

Identification of major programs:

Assistance Listing Number Assistance Listing Program or Cluster Title

84.425

Education Stabilization Fund

Dollar threshold used to distinguish between Type A and Type B programs:

\$1,048,496.02

Auditee qualified as low-risk auditee?

No

FINANCIAL STATEMENT FINDINGS

No matters were reported.

III FEDERAL AWARD FINDINGS AND QUESTIONED COSTS

FA 2022-01 Improve Controls over Expenditures

Compliance Requirements: Activities Allowed or Unallowed

Allowable Costs/Cost Principles

Procurement and Suspension and Debarment

Internal Control Impact: Significant Deficiency

Compliance Impact: Nonmaterial Noncompliance
Federal Awarding Agency: U.S. Department of Education

Pass-Through Entity: Georgia Department of Education

AL Numbers and Titles: COVID-19 – 84.425D – Elementary and Secondary

School Emergency Relief Fund

COVID-19 - 84.425U - American Rescue Plan

Elementary and Secondary School Emergency Relief

Fund

Federal Award Numbers: S425D200012 (Year: 2020), S425D210012 (Year: 2021),

S425U210012 (Year: 2021)

Questioned Costs: \$265,630.00

Description:

The policies and procedures of the School District were insufficient to provide adequate internal controls over expenditures as it relates to the Elementary and Secondary School Emergency Relief Fund program.

Background:

On March 27, 2020, the Coronavirus Aid, Relief, and Economic Security (CARES) Act was signed into law. The CARES Act was designed to mitigate the economic effects of the COVID-19 pandemic in a variety of ways, including providing additional funding for local educational agencies (LEAs) navigating the impact of the COVID-19 outbreak.

Provisions included in Title VIII of the CARES Act created the Education Stabilization Fund to provide financial resources to educational entities to prevent, prepare for, and respond to coronavirus. The CARES Act allocated \$30.75 billion, the Coronavirus Response and Relief Supplemental Appropriations Act allocated an additional \$81.9 billion, and the American Rescue Plan Act added \$165.1 billion in funding to the Education Stabilization Fund. Multiple Education Stabilization Fund subprograms were created and allotted funding through the various COVID-19-related legislation. Of these programs, the Elementary and Secondary School Emergency Relief (ESSER) Fund was created to address the impact that COVID-19 has had, and continues to have, on elementary and secondary schools across the nation.

ESSER funding was granted to the Georgia Department of Education (GaDOE) by the U.S. Department of Education (ED). GaDOE is responsible for distributing funds to LEAs and overseeing the expenditure of funds by LEAs. ESSER funds totaling \$19,775,985.12 were expended and reported on the Colquitt County Board of Education's Schedule of Expenditures of Federal Awards (SEFA) for fiscal year 2022.

Criteria:

As a recipient of federal awards, the Institution is required to establish and maintain effective internal control over federal awards that provides reasonable assurance of managing the federal awards in compliance with federal statutes, regulations, and the terms and conditions of the federal awards pursuant to Title 2 U.S. Code of Federal Regulations (CFR) Part 200, *Uniform Administrative Requirements, Cost Principles, and Audit Requirements for Federal Awards* (Uniform Guidance), Section 200.303 – Internal Controls.

Provisions included in the Uniform Guidance, Section 200.403 – Factors Affecting Allowability of Costs state that "costs must meet the following general criteria in order to be allowable under Federal awards: (a) Be necessary and reasonable for the performance of the Federal award and be allocable thereto under these principles, (b) Conform to any limitations or exclusions set forth in these principles or in the Federal award as to types or amount of cost items, (c) Be consistent with policies and procedures that apply uniformly to both federally-financed and other activities of the non-Federal entity... (g) Be adequately documented..."

In addition, provisions included in the Uniform Guidance, Section 202.403 – Reasonable Costs state that "a cost is reasonable if, in its nature and amount, it does not exceed that which would be incurred by a prudent person under the circumstances prevailing at the time the decision was made to incur the cost. The question of reasonableness is particularly important when the non-Federal entity is predominantly federally-funded. In determining reasonableness of a given cost, consideration must be given to: (a) Whether the cost is of a type generally recognized as ordinary and necessary for the operation of the non-Federal entity or the proper and efficient performance of the Federal award. (b) The restraints or requirements imposed by such factors as: sound business practices; arm's-length bargaining; Federal, state, local, tribal, and other laws and regulations; and terms and conditions of the Federal award... (d) Whether the individuals concerned acted with prudence in the circumstances considering their responsibilities to the non-Federal entity, its employees, where applicable its students or membership, the public at large, and the Federal Government. (e) Whether the non-Federal entity significantly deviates from its established practices and policies regarding the incurrence of costs, which may unjustifiably increase the Federal award's cost."

Furthermore, provisions included in the Uniform Guidance, Section 200.318 – General Procurement Standards state that "the non-Federal entity must have and use documented procurement procedures, consistent with State, local, and tribal laws and regulations... for the acquisition of property or services required under a Federal award or subaward..."

Condition:

Auditors performed a review of expenditure activity associated with the ESSER program to determine if appropriate internal controls were implemented and applicable compliance requirements were met. This testing revealed that payments were made to a janitorial company and a staffing services company utilized by the School District to provide "retention" bonuses to contractors who were not employees of the School District. These individuals were assigned to work within the School District by the private companies. Per review of the contracts in place during the fiscal year under review, it was noted that these bonuses represented amounts in excess of the agreed upon price. Furthermore, the School District does not have the authority or ability to retain these individuals as they were not employees of the School District and contract provisions requiring the individuals to remain employed by the companies and in the service of the School District for a stated period of time were not reflected within the associated contract. Therefore, expenditures totaling \$265,630.00 were not considered to be reasonable and necessary for the performance of the ESSER program and deemed unallowable.

Questioned Costs:

Known questioned costs of \$265,630.00 were identified for expenditures that were not incurred for a necessary and reasonable purpose and did not follow the School District's policies and procedures. These known questioned costs related to expenditures that were not tested as part of a sample, and therefore, should not be projected to a population to determine likely questioned costs.

Cause:

Per discussion with management, the School District believed that the expenditures were allowable as the expenditures were approved by GaDOE through the Consolidated Application process and approved by the local Board of Education; however, they were not aware that contract amendments should be initiated prior to the expenditure of funds in this manner.

Effect:

The School District is not in compliance with the Uniform Guidance, ED, or GaDOE guidance related to the ESSER program. Failure to ensure that appropriate policies and procedures are followed when expending federal funds may expose the School District to unnecessary financial strains and shortages as GaDOE may require the School District to return funds associated with unallowable expenditures.

Recommendation:


The School District should review current internal control procedures related to ESSER program expenditures. Where vulnerable, the School District should develop and/or modify its policies and procedures to ensure that expenditures are in line with provisions reflected within the associated contract and/or contract amendments. In addition, the School District should implement a monitoring process to ensure that all expenditures are compliant with the School District's purchasing policies and procedures.

Views of Responsible Officials:

We concur with this finding.

Section V

Management's Corrective Action





COLQUITT COUNTY BOARD OF EDUCATION

Mrs. Trudie M. Hill, Member – District 1
1313 Bayleaf Drive, Moultrie, GA 31768
Mr. Jon Schwalls, Member – District 2
2775 Ellenton-Norman Park Road, Norman Park, GA 31771
Mrs. Mary Beth Watson, Member – District 3
P.O. Box 2167, Moultrie, GA 31776
Mr. Hayden Willis, Member – District 4
P.O. Box 2192, Moultrie, GA 31776
Mr. Darren Hembree, Member – District 5
P.O. Box 87, Doerun, GA 31744
Mr. Kevin Sumner, Member – District 6
242 Jonathan Road, Moultrie, GA 31788

Ben Wiggins
Superintendent
710 Lane Street
P.O. Box 2708
Moultrie, GA 31776-2708
(229)985-1550
colquitt.k12.ga.us

Mrs. Angela Hobby Chief Communications Officer

> Mr. Jeremy Jones Chief Financial Officer

Dr. Marni Kirkland Assistant Superintendent of Curriculum & Instruction

Dr. Irma TownsendAssistant Superintendent of Student Services

CORRECTIVE ACTION PLANS - FEDERAL AWARD FINDINGS AND QUESTIONED COSTS

FA 2022-001 Improve/Strengthen Controls over Expenditures

Compliance Requirement: Activities Allowed or Unallowed

Allowable Costs/Cost Principles

Procurement and Suspension and Debarment

Internal Control Impact: Significant Deficiency

Compliance Impact:Nonmaterial NoncomplianceFederal Awarding Agency:U.S. Department of EducationPass-Through Entity:Georgia Department of Education

Assistance Listing Number and Title: COVID-19 – 8

COVID-19 - 84.425D - Elementary and Secondary

School Emergency Relief Fund

COVID-19 - 84.425U - American Rescue Plan Elementary and Secondary School Emergency Relief

Fund

Federal Award Number: S425D200012 (Year: 2020), S425U210012 (Year: 2021),

S425U210012 (Year: 2021)

Questioned Costs: \$265,630.00

Description:

The policies and procedures of the School District were insufficient to provide adequate internal controls over expenditures as it relates to the Elementary and Secondary School Emergency Relief Fund program.

Corrective Action Plans:

We concur with this finding. The process used to pay retention wages to staff has been reviewed and will only be paid to staff employed by the Colquitt County Board of Education.

Estimated Completion Date:

Contact Person: Jeremy Jones, CFO

Telephone: 229-890-6224

Email: jeremy.jones@colquitt.k12.ga.us

Signature:

Title: Chief Financial Officer

The Colquitt County Board of Education is an equal opportunity provider and employer and is committed to a policy of nondiscrimination in relation to race, color, religion, gender, age, national origin, political affiliation, disability, genetic information and testing, and the Family and Medical Leave Act. We prohibit retaliation against individuals who bring forth any complaint, orally or in writing, to the employer or the government, or against any individuals who assist or participate in the investigation of any complaint or otherwise oppose discrimination.